Technical sheet:

220 TJ-XP



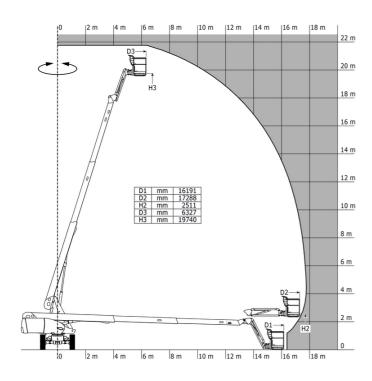


	220 TJ-XP (reated on May 10, 2024 at 7:16:35 PM UTC
Capacities		Metric
Working height	h21	21.74 m
Floor height (access)	h20	0.39 m
Platform height	h7	19.74 m
Max. outreach		17.78 m
Pendular arm rotation (top / bottom)		+70 ° / -63 °
Platform capacity	Q	350 kg
Turret rotation	· ·	360 °
Platform rotation (right / left)		90 ° / 90 °
Number of people (indoor / outdoor)		3 / 3
Weight and dimensions		
Platform weight*		13600 kg
Platform dimensions (length x width)	lp / ep	2.30 m x 0.90 m
Overall length	.p./ op	10.05 m
Overall width	b1	2.48 m
Overall height	h17	2.52 m
Overall length (stowed)	19	7.35 m
Overall height (stowed)	h18	3.03 m
Jib length	l13	2 m
Counterweight Oversize / Reach	113	1.34 m
External turning radius	Wa3	4.40 m
·		4.40 m
Ground clearance at centre of wheelbase Wheelbase	m2	
Performances	у	2.80 m
Drive speed - stowed		5.40 km/h
Drive speed - raised		1 km/h
Gradeability		40 %
Permissible leveling		40 % 4 °
Wheels		4
Tires type		Solid Tires Cured-On
Drive wheels (front / rear)		2 / 2
Steering wheels (front / rear)		2/2
- , ,		
Braking wheels (front / rear)		2 / 2
Engine/Battery		Kubota - V1505.E3B
Engine brand / model		
Engine norm		Stage IIIA
I.C. Engine power rating / Power		35 Hp / 26.20 kW
Miscellaneous		
Ground Pressure		18.30 dan/cm2
Hydraulic Pressure		400 bar
Hydraulic tank capacity		94 I
Fuel tank		72 I
Noise to environment (LwA)		< 107 dB
Vibration on hands/arms		< 0.50 m/s²
Daily consumption **		7.98 l
Standards compliance		
This machine is in compliance with:		European directives: 2006/42/EC- Machinery (revised EN280:2013) - 2004/108/EC (EMC) - 2006/95/EC (Low voltage)

^{*}Varies according to options and standards of the country to which the machine is delivered ** According to "REDUCE cycle"

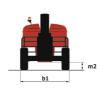
220 TJ-XP - Load chart

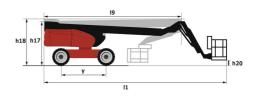
Load Chart for MEWP Metric



220 TJ-XP - Dimensional drawing







Equipment

Remote control for transport

230V Predisposition 4 simultaneous movements 4 wheel steer with crab mode Audible alarm and illuminated indicator lamp (leveling, overload, lowering) Backup electrical pump Basket 2,300 mm Continuous turret rotation Differential locking on rear axle Electronic platform compensation Emergency stop button in platform and on frame Engine mounted on sliding platform Fuel gauge with low level indicator Integrated diagnostic assistance Oscillating front axle Protective cover for control panel Rear axle with limited slip differential

110 or 230V plug with differential circuit breaker Additional storage boxes Basket 1,800 mm Battery cut-off Biodegradable oil Catalytic cleaner Cold weather protection oil Key lock on fuel tank Key lock on turret cover On-board generator (3,5 or 5 kW)
Basket 1,800 mm Battery cut-off Biodegradable oil Catalytic cleaner Cold weather protection oil Key lock on fuel tank Key lock on turret cover On-board generator (3,5 or 5 kW)
Battery cut-off Biodegradable oil Catalytic cleaner Cold weather protection oil Key lock on fuel tank Key lock on turret cover On-board generator (3,5 or 5 kW)
Biodegradable oil Catalytic cleaner Cold weather protection oil Key lock on fuel tank Key lock on turret cover On-board generator (3,5 or 5 kW)
Catalytic cleaner Cold weather protection oil Key lock on fuel tank Key lock on turret cover On-board generator (3,5 or 5 kW)
Cold weather protection oil Key lock on fuel tank Key lock on turret cover On-board generator (3,5 or 5 kW)
Key lock on fuel tank Key lock on turret cover On-board generator (3,5 or 5 kW)
Key lock on turret cover On-board generator (3,5 or 5 kW)
On-board generator (3,5 or 5 kW)
Panel support kit
SMS : Safe Man System
Safety hamess
Screen protection on the lower box control
Spark arrester
Special color paints
Tube support kit
Water predisposition
Working light





Head Office

B.P. 249 - 430 rue de l'Aubinière 44150 Ancenis Cedex - France Tel: +33 (0)2 40 09 10 11 - Fax: +33 (0)2 40 09 10 97 www.manitou.com



This publication provides a description of the configuration versions and options for Manitou products, which may differ for equipment. The equipment presented in this brochure may be part of a series, as an option, or it may not be available, depending on the versions. Manitou reserves the right, at any time and without notice, to amend the specifications described and represented. The specifications provided do not bind the manufacturer. For more details, please contact your Manitou agent. This is not a contractually binding document. The presentation of the products is not contractually binding. List of specifications non-exhaustive. The logos as well as the visual identity of the company are owned by Manitou and cannot be used without authorisation. All rights reserved. The photos and diagrams contained in this brochure are only provided for consultation and information purposes.

MANITOU BF SA - Limited company with board of directors - Share capital: 39,668,399 euros - 857 802 508 RCS Nantes