Technical sheet:

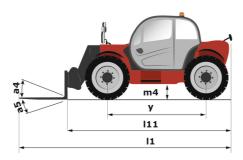
MT-X 1033





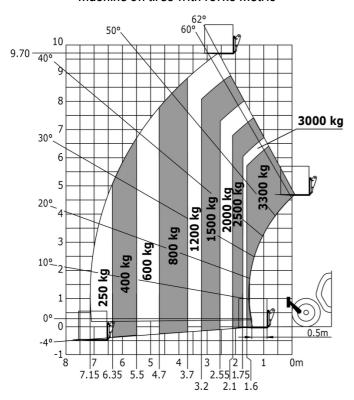
	MT-X 1033 Created on December	3, 2024 at 7.20 PM 010
Capacities		Metric
Max. capacity		300 kg
Max. lifting height		9.98 m
Max. outreach		7.15 m
Breakout force with bucket		330 daN
Weight and dimensions		
Overall length to carriage	l11	4.93 m
Length to face of forks		4.93 m
Overall width		2.25 m
Overall height		2.30 m
Wheelbase		2.69 m
Ground clearance		0.44 m
Overall cab width		0.89 m
Tilt-up angle	a4	12 °
Tilt-down angle	a5	114°
External turning radius (over tyres)		3.66 m
Unladen weight (with forks)		745 kg
Overall weight		745 kg
Tires type		reumatic
Standard tires		0/80 - 24 - 162A8
		125 mm x 45 mm
Forks length / width / section	17 e / \$ 1200 mm x	125 Milli X 45 Milli
Performances		6.70 •
Lifting		6.70 s
Lowering		5.40 s
Extension		13.60 s
Retraction		8.70 s
Crowd		2.70 s
Dump		2.30 s
Engine		Davidsia a
Engine brand		Perkins
Engine norm		age IIIA
Max. fuel sulphur content		000 ppm
Engine model		44003
Number of cylinders / Capacity of cylinders		4400 cm ³
I.C. Engine power rating - Power		p / 74.50 kW
Max. torque / Engine rotation		n @ 1400 rpm
Drawbar pull (Laden)	9	100 daN
Transmission		
Transmission type	I orqi	ie converter
Number of gears (forward / reverse)		4 / 4
Max. travel speed		7 km/h
Max. travel speed (may vary according to applicable regulations)		7 km/h
Parking brake		Manual
Service brake	Oil-immersed multi-	discs on front & rear axles
Hydraulics		
Hydraulic pump type		ear pump
Hydraulic flow / Pressure	106 l/	min-250 bar
Tank capacities		
Engine oil		11
Hydraulic oil		128
Fuel tank		120 l
Noise and vibration		
Noise at driving position (LpA)		76 dB
Noise to environment (LwA)		104 dB
Vibration on hands/arms	< 2	1.50 m/s ²
Miscellaneous		
Steering wheels (front / rear)		2/2
Drive wheels (front / rear)		2/2
Safety / Safety cab homologation	Standard EN 15000 /	Cabin ROPS - FOPS level 2
Controls		JSM

MT-X 1033 - Dimensional drawing

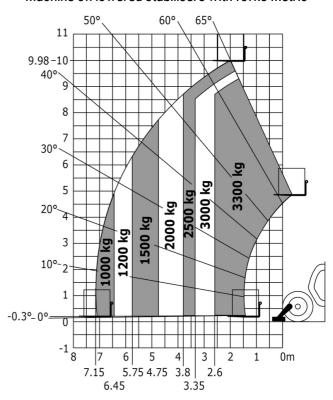


MT-X 1033 - Load chart

Machine on tires with forks Metric



Machine on lowered stabilisers with forks Metric







Head Office

B.P. 249 - 430 rue de l'Aubinière 44150 Ancenis Cedex - France Tel: +33 (0)2 40 09 10 11 - Fax: +33 (0)2 40 09 10 97 www.manitou.com



This publication provides a description of the configuration versions and options for Manitou products, which may differ for equipment. The equipment presented in this brochure may be part of a series, as an option, or it may not be available, depending on the versions. Manitou reserves the right, at any time and without notice, to amend the specifications described and represented. The specifications provided do not bind the manufacturer. For more details, please contact your Manitou agent. This is not a contractually binding document. The presentation of the products is not contractually binding. List of specifications non-exhaustive. The logos as well as the visual identity of the company are owned by Manitou and cannot be used without authorisation. All rights reserved. The photos and diagrams contained in this brochure are only provided for consultation and information purposes.

MANITOU BF SA - Limited company with board of directors - Share capital: 39,668,399 euros - 857 802 508 RCS Nantes