Technical sheet:

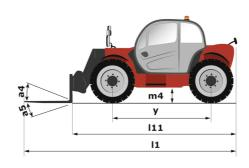
# MT-X 1033





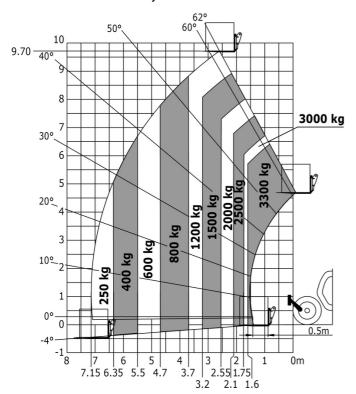
	мт-х 1033 Created on May 3, 2024 at 11:31:23 PM
Capacities	Metric
Max. capacity	3300 kg
Max. lifting height	9.98 m
Max. outreach	7.15 m
Breakout force with bucket	5330 daN
Weight and dimensions	
Overall length to carriage	l11 4.93 m
Length to face of forks	12 4.93 m
Overall width	b1 2.25 m
Overall height	h17 2.30 m
Wheelbase	
	·
Ground clearance	m4 0.44 m
Overall cab width	b4 0.89 m
Tilt-up angle	a4 12 °
Tilt-down angle	a5 114°
External turning radius (over tyres)	Wa1 3.66 m
Unladen weight (with forks)	7745 kg
Overall weight	7745 kg
Tires type	Pneumatic
Standard tires	Alliance 400/80 - 24 - 162A8
Forks length / width / section	I / e / s 1200 mm x 125 mm / 45 mm
Performances	
Lifting	6.70 s
Lowering	5.40 s
Extension	13.60 s
Retraction	8.70 s
Crowd	2.70 s
	2.70 s
Dump Engine	2.30 \$
Engine brand	Perkins
Engine norm	Stage IIIA
Max. fuel sulphur content	5000 ppm
Engine model	1104D-44 TA
-	
Number of cylinders / Capacity of cylinders	4 - 4400 cm³
I.C. Engine power rating - Power	101 Hp / 74.50 kW
Max. torque / Engine rotation	410 Nm @ 1400 rpm
Drawbar pull (Laden)	9100 daN
Transmission	
Transmission type	Torque converter
Number of gears (forward / reverse)	4 / 4
Max. travel speed	27 km/h
Parking brake	Manual
Service brake	Oil-immersed multi-discs on front & rear axles
Hydraulics	
Hydraulic pump type	Gear pump
Hydraulic flow / Pressure	106 l/min-250 bar
Tank capacities	
Engine oil	111
Hydraulic oil	128 I
Fuel tank	120 I
Noise and vibration	1201
	76 dB
Noise at driving position (LpA)	
Noise to environment (LwA)	104 dB
Vibration on hands/arms	< 2.50 m/s <sup>2</sup>
Miscellaneous	
Steering wheels (front / rear)	2/2
Drive wheels (front / rear)	2/2
Safety / Safety cab homologation	Standard EN 15000 / ROPS - FOPS level 2 cab
Controls	JSM

## MT-X 1033 - Dimensional drawing

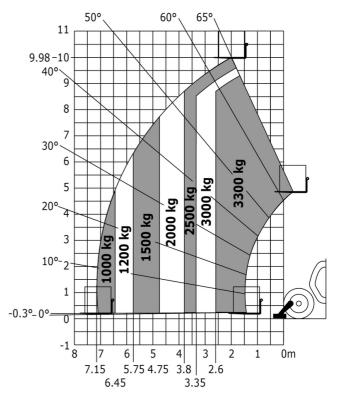


### MT-X 1033 - Load chart

#### Machine on tyres with forks Metric



#### Machine on lowered stabilisers with forks Metric







#### **Head Office**

B.P. 249 - 430 rue de l'Aubinière 44150 Ancenis Cedex - France Tel: +33 (0)2 40 09 10 11 - Fax: +33 (0)2 40 09 10 97 www.manitou.com



This publication provides a description of the configuration versions and options for Manitou products, which may differ for equipment. The equipment presented in this brochure may be part of a series, as an option, or it may not be available, depending on the versions. Manitou reserves the right, at any time and without notice, to amend the specifications described and represented. The specifications provided do not bind the manufacturer. For more details, please contact your Manitou agent. This is not a contractually binding document. The presentation of the products is not contractually binding. List of specifications non-exhaustive. The logos as well as the visual identity of the company are owned by Manitou and cannot be used without authorisation. All rights reserved. The photos and diagrams contained in this brochure are only provided for consultation and information purposes.

MANITOU BF SA - Limited company with board of directors - Share capital: 39,668,399 euros - 857 802 508 RCS Nantes