Technical sheet:

# **MT 1840 EASY ST5**

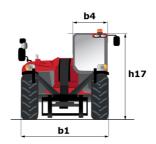


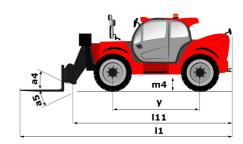


Capacities	Metric	
Max. capacity	4000 kg	
Max. lifting height	17.55 m	
Max. outreach	13.08 m	
reakout force with bucket		
/eight and dimensions	7400 daN	
•	111 6.15 m	
verall length to carriage	l11 6.15 m	
ength to face of forks	12 6.27 m	
verall width	b1 2.36 m	
verall height	h17 2.45 m	
/heelbase	y 3.07 m	
round clearance	m4 0.37 m	
verall cab width	b4 0.89 m	
ilt-up angle	a4 16 °	
ilt-down angle	a5 110°	
xternal turning radius (over tyres)	Wa1 3.94 m	
nladen weight (with forks)	11710 kg	
verall weight	11710 kg	
res type	Pneumatic	
landard tires	Alliance 400/80 - 24 - 162	A8
orks length / width / section	I / e / s 1200 mm x 125 mm x 45 r	nm
erformances		
fting	17.50 s	
owering	13.10 s	
xtension	16.50 s	
etraction	16.60 s	
rowd	4.80 s	
ump	4.20 s	
ngine	4.20 3	
ngine brand	Deutz	
ngine norm	Stage V / Tier 4 final	
ngine model	TD 3.6 L	
	4 · 3621 cm³	
lumber of cylinders / Capacity of cylinders		
C. Engine power rating - Power	75 Hp / 55.40 kW	
fax. torque / Engine rotation	340 Nm @ 1600 rpm	
rawbar pull (Laden)	8320 daN	
ransmission		
ransmission type	Torque converter	
umber of gears (forward / reverse)	4 / 4	
ax. travel speed	24.90 km/h	
ax. travel speed (may vary according to applicable regulations)	25 km/h	
arking brake	Automatic parking brake	9
ervice brake	Oil-immersed multi-discs braking of	n front & rea
	axles	
ydraulics		
ydraulic pump type	Gear pump	
ydraulic flow / Pressure	106 l/min-270 bar	
ank capacities		
ngine oil	7.50 I	
ydraulic oil	135 l	
ydraulic tank capacity	10	
iel tank	140 I	
oise and vibration		
oise at driving position (LpA)	79 dB	
oise to environment (LwA)	102 dB	
ibration on hands/arms	< 2.50 m/s²	
liscellaneous		
teering wheels (front / rear)	2/2	
rive wheels (front / rear)	2/2	
afety / Safety cab homologation	Standard EN 15000 / Cabin ROPS -	FOPS level
Controls	JSM	2. 0 10 101 2

## MT 1840 easy ST5 - Dimensional drawing

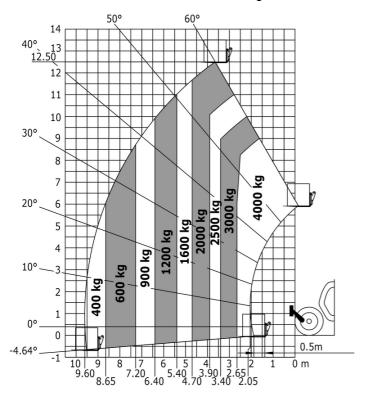




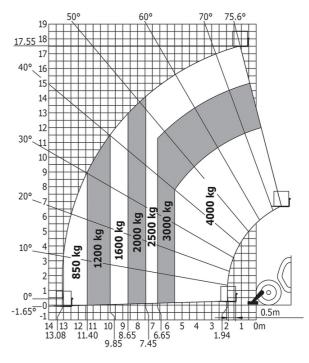


## MT 1840 easy ST5 - Load chart

Machine on tires with forks - with levelling device Metric



#### Machine on lowered stabilisers with forks Metric







#### **Head Office**

B.P. 249 - 430 rue de l'Aubinière 44150 Ancenis Cedex - France Tel: +33 (0)2 40 09 10 11 - Fax: +33 (0)2 40 09 10 97 www.manitou.com



This publication provides a description of the configuration versions and options for Manitou products, which may differ for equipment. The equipment presented in this brochure may be part of a series, as an option, or it may not be available, depending on the versions. Manitou reserves the right, at any time and without notice, to amend the specifications described and represented. The specifications provided do not bind the manufacturer. For more details, please contact your Manitou agent. This is not a contractually binding document. The presentation of the products is not contractually binding. List of specifications non-exhaustive. The logos as well as the visual identity of the company are owned by Manitou and cannot be used without authorisation. All rights reserved. The photos and diagrams contained in this brochure are only provided for consultation and information purposes.

MANITOU BF SA - Limited company with board of directors - Share capital: 39,668,399 euros - 857 802 508 RCS Nantes