Technical sheet:

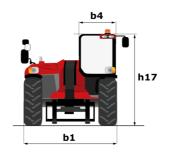
MHT 12330

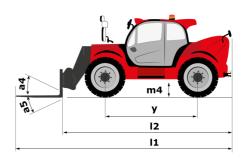


Capacities		Metric
Max. capacity		33000 kg
oad center of gravity	С	1200 mm
lax. lifting height		11.92 m
ax. outreach		6.60 m
leight and dimensions		
verall length	l1	10.77 m
nladen weight (with forks)		49000 kg
round clearance	m4	0.59 m
/heelbase	у	4.90 m
ength to face of forks	12	8.37 m
verall width	b1	2.98 m
verall height	h17	3.60 m
verall cab width	b4	0.97 m
ilt-down angle	a5	100 °
ilt-up angle	a4	10 °
xternal turning radius (over tyres)	Wa1	7.42 m
luter turning radius (with forks)	b15	9.33 m
orks length / width / section	I / e / s	2400 mm x 110 mm / 250 mm
rame leveling corrector	a9	6 °
Yheels The Control of		
tandard tires		21.00 R35
lumber of front wheels / rear wheels		2/2
teering wheels (front / rear)		4 / 4
rive wheels (front / rear)		2/2
teering mode		2 wheel steer, 4 wheel steer, Crab mode
ingine		
ingine brand		Deutz
ingine norm		Stage V / Tier 4 final
ingine model		TCD 6.1 L6
lumber of cylinders / Capacity of cylinders		6 - 6100 cm³
.C. Engine power rating / Power		245 Hp / 180 kW
Max. torque / Engine rotation		1000 Nm@1450 rpm
ingine cooling system		Water
lumber of batteries		2
Battery voltage		12 V
) rawbar pull		28400 daN
ransmission		
ransmission type		Hydrostatic with Powershift
lumber of gears (forward / reverse)		3/3
fax. travel speed		25 km/h
arking brake		Automatic negative parking brake
-		Oil-immersed multi-discs braking on front & rea
ervice brake		axles
Gradeability (laden)		36 %
lydraulics		
lydraulic pump type		Variable displacement pump
lydraulic flow - Pressure		310 l/min - 350 bar
ank capacities		
ngine oil		21 I
ydraulic oil		570 I
uel tank		600 I
iesel Exhaust fluid (AdBlue® type)		32 I
oise and vibration		
oise at driving position (LpA)		80 dB
oise to environment (LwA)		107 dB
ibration on hands/arms		< 2.50 m/s ²
discellaneous		
afety cab homologation		ROPS - FOPS level 2 cab
Controls		JSM
		JUNI

MHT 12330 - Dimensional drawing

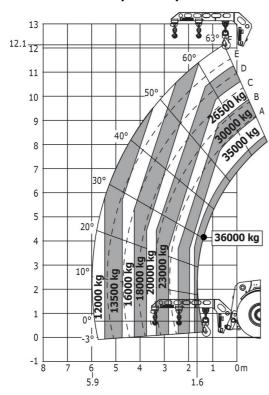






MHT 12330 - Load chart

Machine on tyres with jib Metric



Mining Specifications

MHT 12330





Head Office

B.P. 249 - 430 rue de l'Aubinière 44150 Ancenis Cedex - France Tel: +33 (0)2 40 09 10 11 - Fax: +33 (0)2 40 09 10 97 www.manitou.com



This publication provides a description of the configuration versions and options for Manitou products, which may differ for equipment. The equipment presented in this brochure may be part of a series, as an option, or it may not be available, depending on the versions. Manitou reserves the right, at any time and without notice, to amend the specifications described and represented. The specifications provided do not bind the manufacturer. For more details, please contact your Manitou agent. This is not a contractually binding document. The presentation of the products is not contractually binding. List of specifications non-exhaustive. The logos as well as the visual identity of the company are owned by Manitou and cannot be used without authorisation. All rights reserved. The photos and diagrams contained in this brochure are only provided for consultation and information purposes.

MANITOU BF SA - Limited company with board of directors - Share capital: 39,668,399 euros - 857 802 508 RCS Nantes