Technical sheet:

# TJ 65+



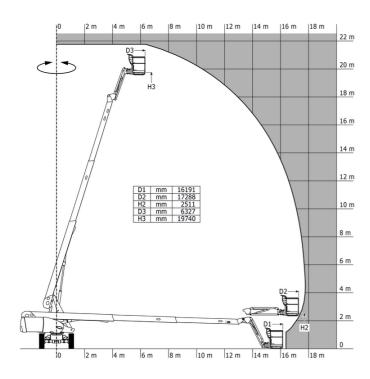


	TJ65+ U	TJ 65+ Created on April 29, 2024 at 8:01:09 a.m. UTC	
Capacities		Metric	
Working height	h21	21.74 m	
Floor height (access)	h20	0.39 m	
Platform height	h7	19.74 m	
Max. outreach		17.78 m	
Pendular arm rotation (top / bottom)		+70 ° / -63 °	
Platform capacity	Q	408 kg	
Turret rotation		360 °	
Platform rotation (right / left)		90 ° / 90 °	
Number of people (indoor / outdoor)		3/3	
Weight and dimensions			
Platform weight*		13600 kg	
Platform dimensions (length x width)	lp / ep	2.30 m x 0.90 m	
Overall length	l1	10.05 m	
Overall width	b1	2.48 m	
Overall height	h17	2.66 m	
Overall length (stowed)	19	7.35 m	
Overall height (stowed)	h18	3.03 m	
Jib length	l13	2 m	
Counterweight offset (turret at 90°)	a7	1.35 m	
Counterweight Oversize / Reach		1.34 m	
Internal turning radius / External turning radius	Wa3	2.40 m/4.40 m	
Ground clearance at centre of wheelbase	m2	0.44 m	
Wheelbase	٧	2.80 m	
Performances			
Drive speed - stowed		4.90 km/h	
Drive speed - raised		1 km/h	
Gradeability		40 %	
Wheels			
Tires type		Solid Tires Cured-On	
Standard tires		40 x 14 in / 1025 x 365 mm	
Drive wheels (front / rear)		2/2	
Steering wheels (front / rear)		2/2	
Braking wheels (front / rear)		2/2	
Engine/Battery			
Engine brand / model		Kubota - D1803-CR-TIE4B	
I.C. Engine power rating / Power		49.60 Hp / 37 kW	
Miscellaneous			
Ground Pressure		18.30 dan/cm2	
Hydraulic Pressure		400 bar	
Hydraulic tank capacity		941	
Fuel tank		72	
Vibration on hands/arms		< 0.50 m/s <sup>2</sup>	
Standards compliance		5.30 Hy 0	
		ANSI A92.20-2018 CSA B354.6 ICES-002-Issue 6	
This machine is in compliance with:		Standard Canadian EMC	

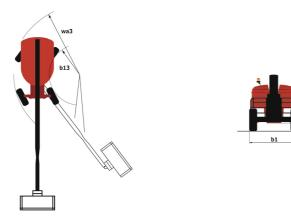
<sup>\*</sup>Varies according to options and standards of the country to which the machine is delivered \*\* According to "REDUCE cycle"

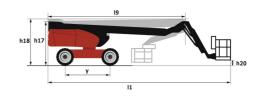
## TJ 65+ - Load chart

### Load Chart for MEWP Metric



TJ 65+ - Dimensional drawing





# **Equipment**

### 230V Predisposition 4 simultaneous movements 4 wheel drive 4 wheel steer with crab mode Audible alarm and illuminated indicator lamp (leveling, overload, lowering) Backup electrical pump Basket 2,300 mm Continuous turret rotation Differential locking on rear axle Drive enable Electronic platform compensation Emergency stop button in platform and on frame Engine on swivel chair Front axle with limited slip Fuel gauge with low level indicator Integrated diagnostic assistance Lights Management via engine speed bearing Oscillating front axle Protective cover for control panel Remote control for transport

### Optional 110 V American plug with differential circuit breaker Biodegradable oil Coded anti-start Cold weather kit Electric generator High-float tires 1046 x 444 / 41x18LL22.5 Key lock on turret cover Non-marking tyres Panel support kit Pipe Handler SMS : Safe Man System Screen protection on the lower box control Water predisposition Welder ready package Working light





### **Head Office**

B.P. 249 - 430 rue de l'Aubinière 44150 Ancenis Cedex - France Tel: +33 (0)2 40 09 10 11 - Fax: +33 (0)2 40 09 10 97 www.manitou.com



This publication provides a description of the configuration versions and options for Manitou products, which may differ for equipment. The equipment presented in this brochure may be part of a series, as an option, or it may not be available, depending on the versions. Manitou reserves the right, at any time and without notice, to amend the specifications described and represented. The specifications provided do not bind the manufacturer. For more details, please contact your Manitou agent. This is not a contractually binding document. The presentation of the products is not contractually binding. List of specifications non-exhaustive. The logos as well as the visual identity of the company are owned by Manitou and cannot be used without authorisation. All rights reserved. The photos and diagrams contained in this brochure are only provided for consultation and information purposes.

MANITOU BF SA - Limited company with board of directors - Share capital: 39,668,399 euros - 857 802 508 RCS Nantes