Technical sheet:

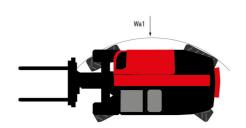
ULM 415 H

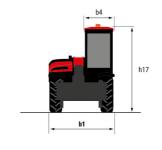


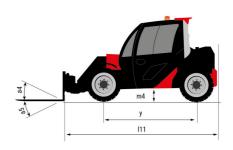


	ULM 415 H U	reated on May 20, 2024 at 7:06:17 PM I
Capacities		Metric
Max. capacity	Q	1500 kg
Max. lifting height	h3	4.30 m
Max. outreach		2.62 m
leach at max. height		1 m
Breakout force with bucket		1880 daN
Weight and dimensions		
Chipping mass (min. / max.)		2700 kg / 2900 kg
Ground clearance	m4	0.29 m
Vheelbase	у	2.13 m
Overall length to carriage (with hitch)	l11	3.47 m
Overall length to carriage (without hitch)	13	3.47 m
Front overhang		0.77 m
Overall width	b1	1.49 m
Overall cab width	b4	0.66 m
Overall height	h17	1.92 m
Filt-down angle	a5	116 °
Filt-up angle	a4	23 °
External turning radius (over tyres)	Wa1	2.62 m
Standard tires	Wa i	CAMSO - MPT 552 - 10.0/75-15.3 124A8
Performances		OAINGO INI 1 332 10.0/73 13.3 124A0
ifting		8.80 s
Lowering		7 s
Extension		6.40 s
Retraction		4.30 s
Crowd		3.40 s
Dump		2.60 s
Engine Engine brand		Yanmar
•		
Engine norm		Stage V / Tier 4 final
Engine model		3TNV88C-DMU
Number of cylinders - Capacity of cylinders		3 - 1642 cm³
.C. Engine power rating / Power		35.10 Hp / 26.20 kW
Max. torque / Engine rotation		105 Nm @1950 rpm
Orawbar pull (Laden)		2000 daN
Reversible fan		Option
Engine cooling system		3 radiators (water + hydraulic oil + fuel)
HVO validated (according to EN 15940 standard)		Yes
Transmission Transmission		
Transmission type		Hydrostatic
Number of gears (forward / reverse)		2 / 2
Max. travel speed (may vary according to applicable regulations)		25 km/h
Differential lock		Limited slip differential on front and rear axle
Parking brake		Automatic negative parking brake
Service brake		Hydraulic servo brake
-lydraulics		
lydraulic pump type		Gear pump
lydraulic flow - Pressure		48 l/min - 235 bar
Flow sharing distributor		Standard
Tank capacities		
lydraulic oil		39 I
uel tank		35 I
Noise and vibration		
Noise at driving position (LpA) tested following NF EN 12053 norm		76 dB
Noise to environment (LwA)		104 dB
/ibration on hands/arms		< 2.50 m/s²
Miscellaneous		. 2.00 Hy 0
Safety cab homologation		ROPS - FOPS level 1 cab
surely out nomerogation		NOI O TOFO IEVEL I CAD

ULM 415 H - Dimensional drawing

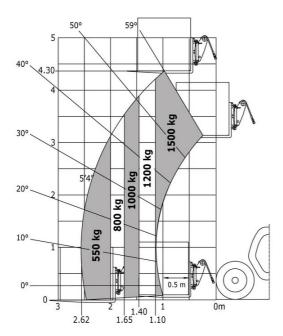






ULM 415 H - Load chart

Machine on tyres with forks Metric







Head Office

B.P. 249 - 430 rue de l'Aubinière 44150 Ancenis Cedex - France Tel: +33 (0)2 40 09 10 11 - Fax: +33 (0)2 40 09 10 97 www.manitou.com



This publication provides a description of the configuration versions and options for Manitou products, which may differ for equipment. The equipment presented in this brochure may be part of a series, as an option, or it may not be available, depending on the versions. Manitou reserves the right, at any time and without notice, to amend the specifications described and represented. The specifications provided do not bind the manufacturer. For more details, please contact your Manitou agent. This is not a contractually binding document. The presentation of the products is not contractually binding. List of specifications non-exhaustive. The logos as well as the visual identity of the company are owned by Manitou and cannot be used without authorisation. All rights reserved. The photos and diagrams contained in this brochure are only provided for consultation and information purposes.

MANITOU BF SA - Limited company with board of directors - Share capital: 39,668,399 euros - 857 802 508 RCS Nantes