Technical sheet :

# ULM 415 H





	<b>ULM 415 н</b> Сте	ated on May
Capacities		
Max. capacity	Q	
Max. lifting height	h3	
Max. outreach		
Reach at max. height		
Breakout force with bucket		
Weight and dimensions		
Shipping mass (min. / max.)		2
Ground clearance	m4	
Wheelbase	у	
Overall length to carriage (with hitch)	111	
Overall length to carriage (without hitch)	13	
Front overhang		
Overall width	b1	
Overall cab width	b4	
Overall height	h17	
Tilt-down angle	a5	
Tilt-up angle	a4	
External turning radius (over tyres)	Wa1	
Standard tires		CAMSO - M
Performances		
Lifting		
Lowering		
Extension		
Retraction		
Crowd		
Dump		
Engine		
Engine brand		
Engine norm		SI
Engine model		
Number of cylinders - Capacity of cylinders		
I.C. Engine power rating / Power		3
Max. torque / Engine rotation		1
Drawbar pull (Laden)		
Reversible fan		
Engine cooling system		3 radiators
HVO validated (according to EN 15940 standard)		
Transmission		
Transmission type		
Number of gears (forward / reverse)		
Max. travel speed (may vary according to applicable regulations)		
Differential lock		Limited slip dif
Parking brake		Automat
Service brake		Hy
Hydraulics		
Hydraulic pump type		
Hydraulic flow - Pressure		
Flow sharing distributor		
Tank capacities		
Hydraulic oil		
Fuel tank Noise and vibration		
Noise and vibration Noise at driving position (LpA) tested following NF EN 12053 norm		
Noise at anying position (LpA) tested following NF EN 12053 norm Noise to environment (LwA)		
Vibration to whole hand/arm		
Miscellaneous		
Safety cab homologation		ROF
Controls		RUP

#### ULM 415 н Created on May 3, 2024 at 3:15:40 PM UTC

Metri 1500 kg 4.30 m

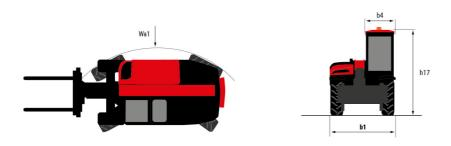
2.62 m

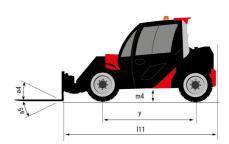
1 m

1880 daN

#### 2700 kg / 2900 kg 0.29 m 2.13 m 3.47 m 3.47 m 0.77 m 1.49 m 0.66 m 1.92 m 116° 23 ° 2.62 m MPT 552 - 10.0/75-15.3 124A8 8.80 s 7 s 6.40 s 4.30 s 3.40 s 2.60 s Yanmar Stage V / Tier 4 final 3TNV88C-DMU 3 - 1642 cm<sup>3</sup> 35.10 Hp / 26.20 kW 105 Nm @1950 rpm 2000 daN Option s (water + hydraulic oil + fuel) Yes Hydrostatic 2/2 25 km/h differential on front and rear axles atic negative parking brake Hydraulic servo brake Gear pump 48 l/min - 235 bar Standard 39 I 35 I 76 dB 104 dB < 2.50 m/s<sup>2</sup> OPS - FOPS level 1 cab JSM

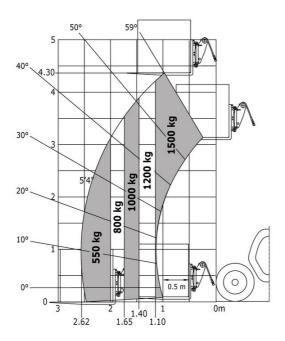
#### ULM 415 H - Dimensional drawing





## ULM 415 H - Load chart

## Machine on tyres with forks Metric





Head Office B.P. 249 - 430 rue de l'Aubinière 44150 Ancenis Cedex - France Tel: +33 (0)2 40 09 10 11 - Fax: +33 (0)2 40 09 10 97 www.manitou.com



This publication provides a description of the configuration versions and options for Manitou products, which may differ for equipment. The equipment presented in this brochure may be part of a series, as an option, or it may not be available, depending on the versions. Manitou reserves the right, at any time and without notice, to amend the specifications described and represented. The specifications provided do not bind the manufacturer. For more details, please contact your Manitou agent. This is not a contractually binding document. The presentation of the products is not contractually binding. List of specifications non-exhaustive. The logos as well as the visual identity of the company are owned by Manitou and cannot be used without authorisation. All rights reserved. The photos and diagrams contained in this brochure are only provided for consultation and information purposes.

MANITOU BF SA - Limited company with board of directors - Share capital: 39,668,399 euros - 857 802 508 RCS Nantes