Technical sheet :

ULM 415 H



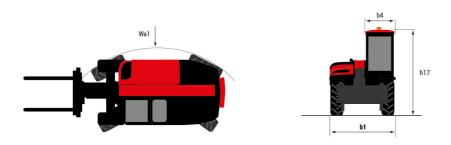


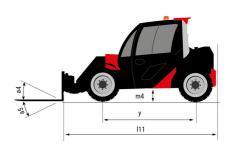
	ULM 415 н Created o	in May
Capacities		
Max. capacity	Q	
Max. lifting height	h3	
Max. outreach		
Reach at max. height		
Breakout force with bucket		
Weight and dimensions		
Shipping mass (min. / max.)		2
Ground clearance	m4	
Wheelbase	у	
Overall length to carriage (with hitch)	111	
Overall length to carriage (without hitch)	13	
Front overhang		
Overall width	b1	
Overall cab width	b4	
Overall height	h17	
Tilt-down angle	а5	
Tilt-up angle	a4	
External turning radius (over tyres)	Wa1	
Standard tires	CAI	MSO - MF
Performances		
Lifting		
Lowering		
Extension		
Retraction		
Crowd		
Dump		
Engine		l .
Engine brand		
Engine norm		St
Engine model		
Number of cylinders - Capacity of cylinders		
I.C. Engine power rating / Power		35
Max. torque / Engine rotation		10
Drawbar pull (Laden)		
Reversible fan		
Engine cooling system	3 ra	adiators (
HVO validated (according to EN 15940 standard)		
Transmission		
Transmission type		
Number of gears (forward / reverse)		
Max. travel speed (may vary according to applicable regulations)		
Differential lock		d slip dif
Parking brake		Automati
Service brake		Hy
Hydraulics		
Hydraulic pump type		
Hydraulic flow - Pressure		4
Flow sharing distributor		
Tank capacities		
Hydraulic oil		
Fuel tank		
Noise and vibration		
Noise at driving position (LpA) tested following NF EN 12053 norm		
Noise to environment (LwA)		
Vibration to whole hand/arm		
Miscellaneous		
Safety cab homologation		ROP

ULM 415 H Created on May 2, 2024 at 4:55:47 AM UTC

	метс
Q	1500 kg
h3	4.30 m
	2.62 m
	1 m
	1880 daN
	2700 kg / 2900 kg
m4	0.29 m
у	2.13 m
11	3.47 m
13	3.47 m
10	0.77 m
L1	
b1	1.49 m
b4	0.66 m
h17	1.92 m
a5	116 °
a4	23 °
Wa1	2.62 m
	CAMSO - MPT 552 - 10.0/75-15.3 124A8
	0.00 -
	8.80 s
	7 s
	6.40 s
	4.30 s
	3.40 s
	2.60 s
	Yanmar
	Stage V / Tier 4 final
	3TNV88C-DMU
	3 - 1642 cm³
	35.10 Hp / 26.20 kW
	105 Nm @1950 rpm
	2000 daN
	Option
	3 radiators (water + hydraulic oil + fuel)
	Yes
	163
	Understatio
	Hydrostatic
	2/2
	25 km/h
	Limited slip differential on front and rear axles
	Automatic negative parking brake
	Hydraulic servo brake
	Gear pump
	48 l/min - 235 bar
	Standard
	39 I
	35 I
	76 dB
	104 dB
	< 2.50 m/s²
	ROPS - FOPS level 1 cab
	JSM

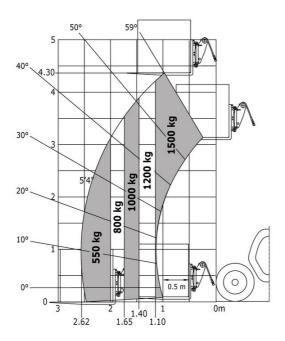
ULM 415 H - Dimensional drawing





ULM 415 H - Load chart

Machine on tyres with forks Metric





Head Office B.P. 249 - 430 rue de l'Aubinière 44150 Ancenis Cedex - France Tel: +33 (0)2 40 09 10 11 - Fax: +33 (0)2 40 09 10 97 www.manitou.com



This publication provides a description of the configuration versions and options for Manitou products, which may differ for equipment. The equipment presented in this brochure may be part of a series, as an option, or it may not be available, depending on the versions. Manitou reserves the right, at any time and without notice, to amend the specifications described and represented. The specifications provided do not bind the manufacturer. For more details, please contact your Manitou agent. This is not a contractually binding document. The presentation of the products is not contractually binding. List of specifications non-exhaustive. The logos as well as the visual identity of the company are owned by Manitou and cannot be used without authorisation. All rights reserved. The photos and diagrams contained in this brochure are only provided for consultation and information purposes.

MANITOU BF SA - Limited company with board of directors - Share capital: 39,668,399 euros - 857 802 508 RCS Nantes