Technical sheet :

ULM 415 H





	ULM 415 H Created or
Capacities	
Max. capacity	Q
Max. lifting height	h3
Max. outreach	
Reach at max. height	
Breakout force with bucket	
Weight and dimensions	
Shipping mass (min. / max.)	
Ground clearance	m4
Wheelbase	у
Overall length to carriage (with hitch)	111
Overall length to carriage (without hitch)	13
Front overhang	
Overall width	b1
Overall cab width	b4
Overall height	h17
Tilt-down angle	a5
Tilt-up angle	a4
External turning radius (over tyres)	Wa1
Standard tires	CAMS
Performances	
Lifting	
Lowering	
Extension	
Retraction	
Crowd	
Dump	
Engine	
Engine brand	
Engine norm	
Engine model	
Number of cylinders - Capacity of cylinders	
I.C. Engine power rating / Power	
Max. torque / Engine rotation	
Drawbar pull (Laden)	
Reversible fan	
Engine cooling system	3 radia
HVO validated (according to EN 15940 standard)	
Transmission	
Transmission type	
Number of gears (forward / reverse)	
Max. travel speed (may vary according to applicable regulations)	
Differential lock	Limited sl
Parking brake	Aut
Service brake	
Hydraulics	
Hydraulic pump type	
Hydraulic flow - Pressure	
Flow sharing distributor	
Tank capacities	
Hydraulic oil	
Fuel tank	
Noise and vibration	
Noise at driving position (LpA) tested following NF EN 12053 norm	
Noise at driving position (LpA) tested following NF EN 12053 norm Noise to environment (LwA)	
Noise to environment (LwA)	

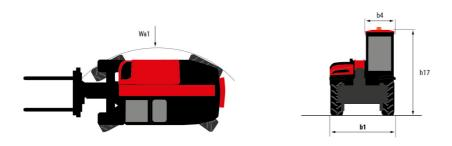
ULM 415 H Created on 29 April 2024 at 04:16:22 UTC

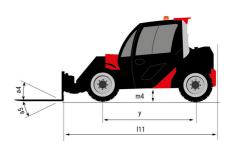
Metric 1500 kg 4.30 m

2.62 m

1 m 1880 daN 2700 kg / 2900 kg 0.29 m 2.13 m 3.47 m 3.47 m 0.77 m 1.49 m 0.66 m 1.92 m 116° 23 ° 2.62 m SO - MPT 552 - 10.0/75-15.3 124A8 8.80 s 7 s 6.40 s 4.30 s 3.40 s 2.60 s Yanmar Stage V / Tier 4 final 3TNV88C-DMU 3 - 1642 cm³ 35.10 Hp / 26.20 kW 105 Nm @1950 rpm 2000 daN Option liators (water + hydraulic oil + fuel) Yes Hydrostatic 2/2 25 km/h slip differential on front and rear axles utomatic negative parking brake Hydraulic servo brake Gear pump 48 l/min - 235 bar Standard 39 I 35 I 76 dB 104 dB < 2.50 m/s² ROPS - FOPS level 1 cab JSM

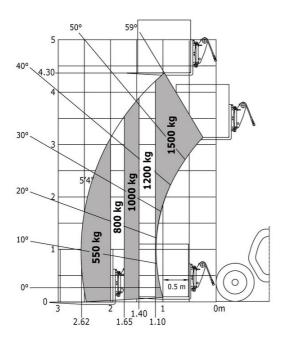
ULM 415 H - Dimensional drawing





ULM 415 H - Load chart

Machine on tyres with forks Metric





Head Office B.P. 249 - 430 rue de l'Aubinière 44150 Ancenis Cedex - France Tel: +33 (0)2 40 09 10 11 - Fax: +33 (0)2 40 09 10 97 www.manitou.com



This publication provides a description of the configuration versions and options for Manitou products, which may differ for equipment. The equipment presented in this brochure may be part of a series, as an option, or it may not be available, depending on the versions. Manitou reserves the right, at any time and without notice, to amend the specifications described and represented. The specifications provided do not bind the manufacturer. For more details, please contact your Manitou agent. This is not a contractually binding document. The presentation of the products is not contractually binding. List of specifications non-exhaustive. The logos as well as the visual identity of the company are owned by Manitou and cannot be used without authorisation. All rights reserved. The photos and diagrams contained in this brochure are only provided for consultation and information purposes.

MANITOU BF SA - Limited company with board of directors - Share capital: 39,668,399 euros - 857 802 508 RCS Nantes