Technical sheet :

MHT-X 11250 MINING



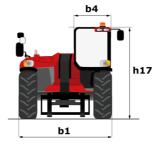


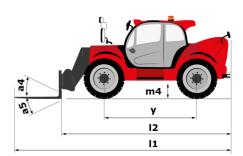
мнт-х 11250 мінінд Created on July 17, 2025 at 12:07 AM UTC

| Capacities | Metric |
|--|---|
| Max. capacity | 24999 kg |
| Load center of gravity | c 900 mm |
| Max. lifting height | 10.60 m |
| Maximum outreach | 6 m |
| Weight and dimensions | |
| Overall length | l1 8.92 m |
| Unladen weight (with forks) | 31610 kg |
| Ground clearance | m4 0.47 m |
| Wheelbase | y 4.10 m |
| Length to face of forks | l2 7.12 m |
| Overall width | b1 2.84 m |
| Overall height | h17 3.03 m |
| Overall cab width | b4 0.95 m |
| Tilt-up angle | a4 12 ° |
| Tilt-down angle | a5 105 ° |
| External turning radius (over tyres) | Wa1 5.50 m |
| Forks length / width / section | l / e / s 1800 mm x 100 mm |
| Frame leveling corrector | a9 10 ° |
| Wheels | |
| Standard tires | 18.00 R25 |
| Number of front wheels / rear wheels | 2/2 |
| Drive wheels (front / rear) | 2/2 |
| Steering mode | 2 wheel steer, 4 wheel steer, Crab mo |
| Engine | |
| Engine brand | Yanmar |
| Engine norm | Stage IIIA |
| Engine model | 4TN107TT-6SMU2 |
| Number of cylinders / Capacity of cylinders | 4 - 4567 cm ³ |
| I.C. Engine power rating / Power | 211 Hp / 155 kW |
| Max. torque / Engine rotation | |
| | 805 Nm@1500 pm Water |
| Engine cooling system Number of batteries | 2 |
| | 12 V |
| Battery voltage | 12 V |
| Transmission | |
| Transmission type | Hydrostatic |
| Number of gears (forward / reverse) | 2/2 |
| Max. travel speed | 25 km/h |
| Parking brake | Automatic negative parking brake |
| Service brake | Oil-immersed multi-discs braking on fron axles |
| Gradeability (laden / unladen) Hydraulics | 57.70 % / 31.50 % |
| Hydraulic sump type | Variable displacement pump |
| | |
| Hydraulic flow - Pressure | 275 l/min - 350 bar |
| Tank capacities | |
| Engine oil | 131 |
| Fuel tank | 3151 |
| Miscellaneous | |
| Cab certification | Cabin ROPS - FOPS level 2 |
| Controls | JSM |

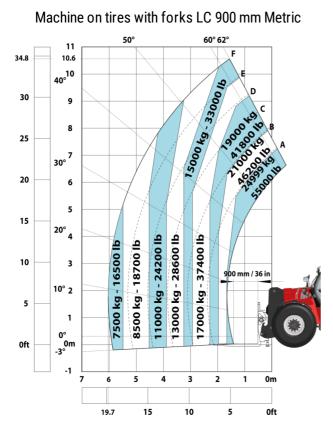
MHT-X 11250 Mining - Dimensional drawing



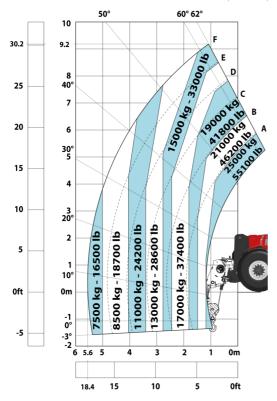




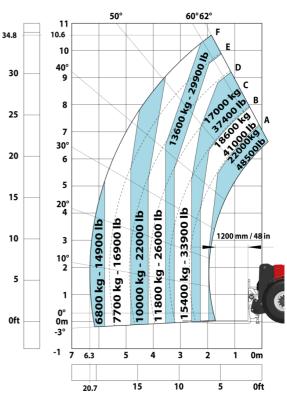
MHT-X 11250 Mining - Load chart



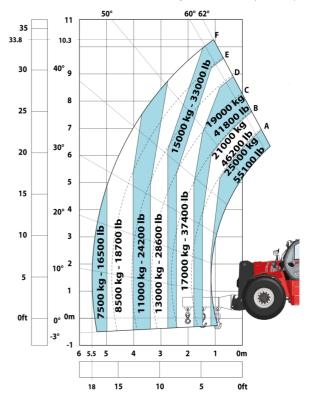
Machine on tires with winch 25000 kg (Metric)



Machine on tires with forks LC 1200 mm Metric

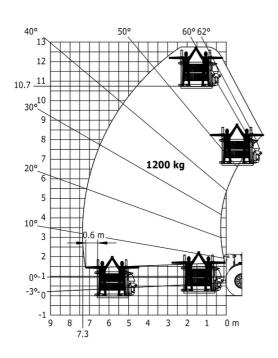


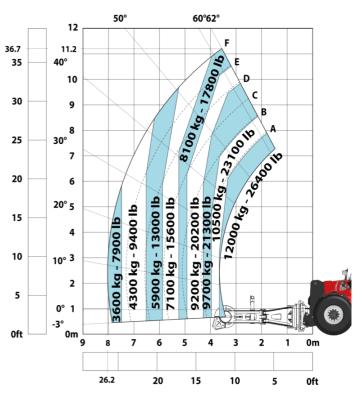
Machine on tires with 3-hook jib 25000 kg (Metric)



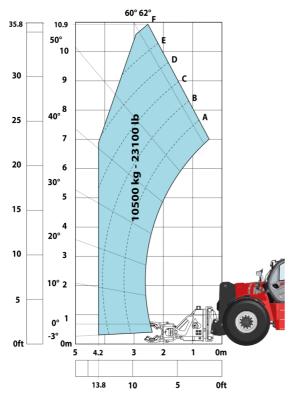
Machine on tires with underground mining platform (Metric)

Machine on tires with tire handler TH 63 (Metric)





Machine on tires with cylinder handler CH 10 (Metric)



Mining Specifications

| | MHT-X 11250 Mining |
|--|--------------------|
| Lifting function | |
| Camera in boom head with screen in cab | S |
| Clamp predisposition (controls from cabin) | S |
| Working platform predisposition with remote control | S |
| Lighting | |
| Brake Lights ON When Park Brake ON | S |
| Flat Led Rotating Beacon | S |
| LED Flashing Lights On Cabin (Marker Lights) | S |
| LED tramming lights | S |
| LED work lights - On the top of the boom (fixed part) (x2) | S |
| LED working lights on cab (x4 : 2 front + 2 rear) | S |
| Motorization/Power | |
| Exhaust fume purification system | S |
| Hydraulic hose sleeve burst protection | S |
| Radiator safety cap | S |
| Operator station | |
| Cabin first step at 400 mm | S |
| Roof and Windshield Guard | S |
| Other options | |
| Battery + Starter Isolators + Jump Start Receptacle | S |
| Pneumatics | |
| Steel mudguards | 0 |
| Secondary functions | |
| Automatic greasing system (AGS) - Chassis + boom | 0 |
| Fast fuel filling system | 0 |
| Security | |
| "Guardian Angel" System Level 1 | S |
| 360° visibility safety system | S |
| Boom cylinder lock | S |
| Electromagnetic braking system TELMA | 0 |
| Emergency steering | S |
| Emergency stop by safety valve | 0 |
| Emergency stop: 1 in cab, 2 on external | S |
| Engine compartment fire prevention kit | 0 |
| Extinguisher brackets (x3) | S |
| Fire suppression system | 0 |
| Fuse board protection - MHT's | S |
| High visibility reflective strips | S |
| Loose wheel nut indicators | S |
| Marking - Warning & Danger decals | S |
| Mining protection grids: right, left and back windows | 0 |
| Negative brakes on front & rear axles | S |
| Rear and lateral camera with cab screen | S |
| Rear bumper | 0 |
| Right side bumper | 0 |
| Steel Protection Guards on all working and road lights | S |
| System with attachments recognition (E-reco) | S |
| Wheel chocks | S |

Equipment

| Standard |
|--|
| "Guardian Angel" System Level 1 |
| 360° visibility safety system |
| Battery + Starter Isolators + Jump Start Receptacle |
| Boom cylinder lock |
| Brake Lights ON When Park Brake ON |
| Cabin first step at 400 mm |
| Camera in boom head with screen in cab |
| Clamp predisposition (controls from cabin) |
| Emergency steering |
| Emergency stop: 1 in cab, 2 on external |
| Exhaust fume purification system |
| Extinguisher brackets (x3) |
| Flat Led Rotating Beacon |
| Fuse board protection - MHT's |
| High visibility reflective strips |
| Hydraulic hose sleeve burst protection |
| LED Flashing Lights On Cabin (Marker Lights) |
| LED tramming lights |
| LED work lights - On the top of the boom (fixed part) (x2) |
| LED working lights on cab (x4 : 2 front + 2 rear) |
| Loose wheel nut indicators |
| Marking - Warning & Danger decals |
| Negative brakes on front & rear axles |
| Radiator safety cap |
| Rear and lateral camera with cab screen |
| Roof and Windshield Guard |
| Steel Protection Guards on all working and road lights |
| System with attachments recognition (E-reco) |
| Wheel chocks |
| Working platform predisposition with remote control |

Optional

| Automatic greasing system (AGS) - Chassis + boom | |
|---|--|
| Electromagnetic braking system TELMA | |
| Emergency stop by safety valve | |
| Engine compartment fire prevention kit | |
| Fast fuel filling system | |
| Fire suppression system | |
| Mining protection grids: right, left and back windows | |
| Rear bumper | |
| Right side bumper | |
| Steel mudguards | |



Head Office B.P. 249 - 430 rue de l'Aubinière 44150 Ancenis Cedex - France Tel: +33 (0)2 40 09 10 11 - Fax: +33 (0)2 40 09 10 97 www.manitou.com



This publication provides a description of the configuration versions and options for Manitou products, which may differ for equipment. The equipment presented in this brochure may be part of a series, as an option, or it may not be available, depending on the versions. Manitou reserves the right, at any time and without notice, to amend the specifications described and represented. The specifications provided do not bind the manufacturer. For more details, please contact your Manitou agent. This is not a contractually binding document. The presentation of the products is not contractually binding. List of specifications non-exhaustive. The logos as well as the visual identity of the company are owned by Manitou and cannot be used without authorisation. All rights reserved. The photos and diagrams contained in this brochure are only provided for consultation and information purposes.

MANITOU BF SA - Limited company with board of directors - Share capital: 39,668,399 euros - 857 802 508 RCS Nantes