Technical sheet:

# MHT-X 11250 MINING

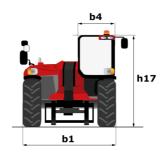


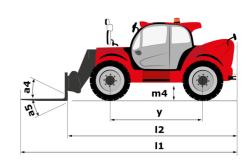


Capacities		Metric	
Max. capacity		24999 kg	
oad center of gravity	C	900 mm	
Max. lifting height		10.60 m	
Max. outreach		6 m	
Veight and dimensions			
Overall length	l1	8.92 m	
Unladen weight (with forks)		31610 kg	
Ground clearance	m4	0.47 m	
Vheelbase	у	4.10 m	
ength to face of forks	12	7.12 m	
Overall width	b1	2.84 m	
Overall height	h17	3.03 m	
Overall cab width	b4	0.95 m	
Tilt-down angle	a5	105 °	
Filt-up angle	a4	12 °	
external turning radius (over tyres)	Wa1	5.50 m	
orks length / width / section		1800 mm x 220 mm / 100 mm	
Frame leveling corrector	a9	10 °	
Wheels		10	
Standard tires		18.00 R25	
Number of front wheels / rear wheels		2 / 2	
Drive wheels (front / rear)		2/2	
Steering mode	2 wh	2 / 2 2 wheel steer, 4 wheel steer, Crab mode	
Engine	Z WII	ser steer, 4 wheer steer, clab mode	
Engine brand		Yanmar	
Engine norm		Stage IIIA	
Engine model		4TN107TF-6SMU2	
Number of cylinders / Capacity of cylinders		4 - 4567 cm <sup>3</sup>	
.C. Engine power rating / Power		4 - 4567 cm² 211 Hp / 155 kW	
Max. torque / Engine rotation		211 Hp / 155 kW 805 Nm@1500 rpm	
Engine cooling system		ชบร หากเขา รบบ rpm Water	
Number of batteries		water 2	
		2 12 V	
Pattery voltage		12 V	
Transmission		Undrostatio	
Fransmission type		Hydrostatic 2 / 2	
Number of gears (forward / reverse)			
Max. travel speed		25 km/h	
Parking brake		Automatic negative parking brake	
Service brake	OII-IMme	rsed multi-discs braking on front & rea axles	
Gradeability (laden / unladen)		57.70 % / 31.50 %	
Hydraulics			
lydraulic pump type		Variable displacement pump	
lydraulic flow - Pressure		275 l/min - 350 bar	
Tank capacities		_, o ,, 000 bui	
Engine oil		13 l	
Hydraulic oil		290 l	
Fuel tank		315	
Viscellaneous		งเงเ	
		ROPS - FOPS level 2 cab	
Safety cab homologation Controls		JSM	

## MHT-X 11250 Mining - Dimensional drawing

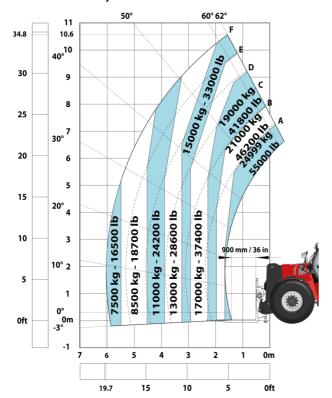







## MHT-X 11250 Mining - Load chart

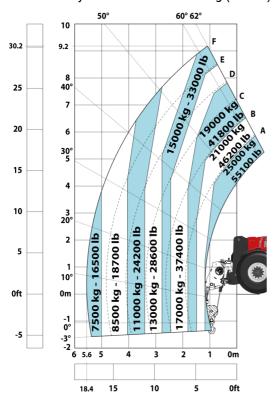
## Machine on tyres with forks LC 900 mm Metric



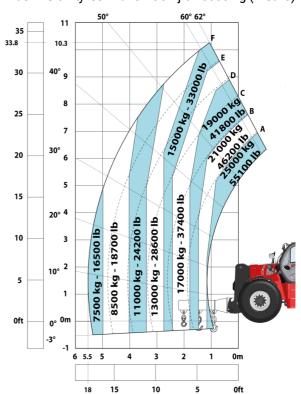
## Machine on tyres with forks LC 1200 mm Metric



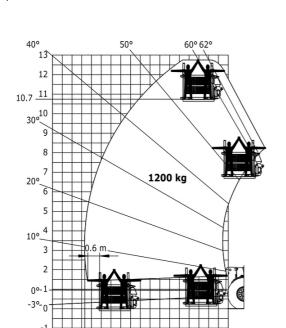
### Machine on tyres with winch 25000 kg (Metric)



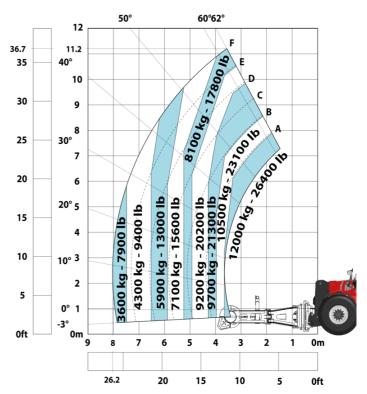
Machine on tyres with 3-hook jib 25000 kg (Metric)



Machine on tyres with underground mining platform (Metric)



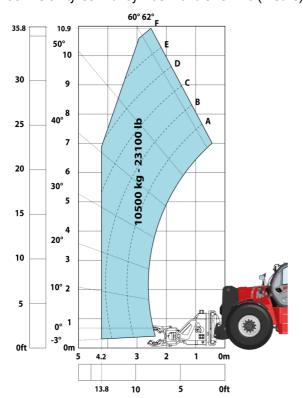
Machine on tyres with tyre handler TH 63 (Metric)



Machine on tyres with cylinder handler CH 10 (Metric)

3

8



## **Mining Specifications**

1100 0	MHT-X 11250 Mining
Lifting function	
Clamp predisposition (controls from cabin)	S
Working platform predisposition with remote control	0
Lighting	
Brake Lights ON When Park Brake ON	S
Flat Led Rotating Beacon	S
LED Flashing Lights On Cabin (Marker Lights)	S
LED tramming lights	S
LED work lights on the boom (x2)	S
LED working lights on cab (x4: 2 front + 2 rear)	S
Motorization/Power	
Exhaust fume purification system	S
Hydraulic hose sleeve burst protection	S
Radiator safety cap	S
Operator station	
Cabin first step at 400 mm	S
Roof and Windshield Guard	S
Other options	
Battery + Starter Isolators + Jump Start Receptacle	S
Secondary functions	
Automatic Greasing System (AGS) - chassis + boom	0
Security	
"Guardian Angel" System Level 1	S
360° visibility safety system	S
Boom cylinder lock	S
Electromagnetic braking system TELMA	0
Emergency steering	0
Emergency stop: 1 in cab, 2 on external	S
Extinguisher brackets (x3)	S
Fire suppression system	0
Fuse board protection - MHT's	S
High visibility reflective strips	S
Loose wheel nut indicators	S
Marking - Warning & Danger decals	S
Mining protection grids: right, left and back windows	0
Negative brakes on front & rear axles	S
Rear and lateral camera with cab screen	S
Steel Protection Guards on all working and road lights	S
System with attachments recognition (E-reco)	S
Wheel chocks	S

## **Equipment**

"Guardian Angel" System Level 1

360° visibility safety system

Battery + Starter Isolators + Jump Start Receptacle

Boom cylinder lock

Brake Lights ON When Park Brake ON

Cabin first step at 400 mm

Clamp predisposition (controls from cabin)

Emergency stop: 1 in cab, 2 on external

Exhaust fume purification system

Extinguisher brackets (x3)

Flat Led Rotating Beacon

Fuse board protection - MHT's

High visibility reflective strips

Hydraulic hose sleeve burst protection

LED Flashing Lights On Cabin (Marker Lights)

LED tramming lights

LED work lights on the boom (x2)

LED working lights on cab (x4: 2 front + 2 rear)

Loose wheel nut indicators

Marking - Warning & Danger decals

Negative brakes on front & rear axles

Radiator safety cap

Rear and lateral camera with cab screen

Roof and Windshield Guard

Steel Protection Guards on all working and road lights

System with attachments recognition (E-reco)

Wheel chocks

#### Optional

Automatic Greasing System (AGS) - chassis + boom

Electromagnetic braking system TELMA

Emergency steering

Fire suppression system

Mining protection grids: right, left and back windows

Working platform predisposition with remote control





#### **Head Office**

B.P. 249 - 430 rue de l'Aubinière 44150 Ancenis Cedex - France Tel: +33 (0)2 40 09 10 11 - Fax: +33 (0)2 40 09 10 97 www.manitou.com



This publication provides a description of the configuration versions and options for Manitou products, which may differ for equipment. The equipment presented in this brochure may be part of a series, as an option, or it may not be available, depending on the versions. Manitou reserves the right, at any time and without notice, to amend the specifications described and represented. The specifications provided do not bind the manufacturer. For more details, please contact your Manitou agent. This is not a contractually binding document. The presentation of the products is not contractually binding. List of specifications non-exhaustive. The logos as well as the visual identity of the company are owned by Manitou and cannot be used without authorisation. All rights reserved. The photos and diagrams contained in this brochure are only provided for consultation and information purposes.

MANITOU BF SA - Limited company with board of directors - Share capital: 39,668,399 euros - 857 802 508 RCS Nantes