Technical sheet:

MHT-X 790 MINING

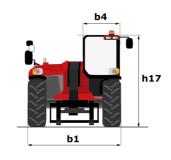


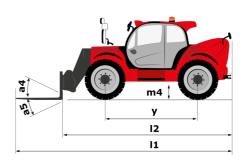


Capacities	Metric	
Max. capacity	9000 kg	
Load center of gravity	c 600 mm	
Max. lifting height	6.80 m	
Max. outreach	3.70 m	
Neight and dimensions		
Inladen weight (with forks)	13160 kg	
Ground clearance	m4 0.44 m	
Wheelbase	y 2.87 m	
ength to face of forks	l2 5.21 m	
Overall width	b1 2.47 m	
Overall height	h17 2.50 m	
Overall cab width	b4 0.93 m	
Filt-down angle	a5 125 °	
Filt-up angle	a4 12°	
External turning radius (over tyres)	Wa1 4.89 m	
	1/e/s 1200 mm x 200 mm /	60 mm
Forks length / width / section Wheels	17 e 7 s 1200 IIIII X 200 IIIII 7	30 111111
Standard tires	445/65 R22,5	
Number of front wheels / rear wheels	2/2	
Steering wheels (front / rear)	2/2	
Drive wheels (front / rear)	2/2	0 1 1
Steering mode	2 wheel steer, 4 wheel steer	, Crab mode
Engine Commence of the Commenc		
Engine brand	John Deere	
Engine norm	Stage IIIA	
Number of cylinders / Capacity of cylinders	4 - 4567 cm ³	
.C. Engine power rating / Power	143 Hp / 105 kV	
Max. torque / Engine rotation	602 Nm@1500 гр	m
Engine cooling system	Water	
Battery voltage	12 V	
Drawbar pull	10905 daN	
Transmission		
Transmission type	Hydrostatic	
Number of gears (forward / reverse)	2/2	
Max. travel speed	35 km/h	
Parking brake	Automatic negative park	ing brake
Service brake	Oil-immersed multi-discs brakin	g on front & rea
	axles	
-lydraulics		
Hydraulic pump type	Variable displacement	
Hydraulic flow - Pressure	185 l/min - 270 b	ar
Fank capacities		
ngine oil	13	
Hydraulic oil	151 l	
uel tank	165	
Noise and vibration		
Noise at driving position (LpA)	79.70 dB	
Noise to environment (LwA)	103 dB	
/ibration on hands/arms	< 2.50 m/s²	
Miscellaneous		
Safety / Safety cab homologation	Standard EN 15000 - ROPS - FO	DS level 2 cah

MHT-X 790 Mining - Dimensional drawing

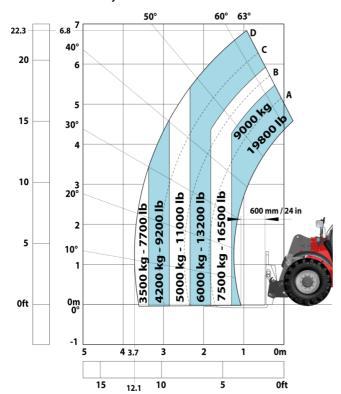




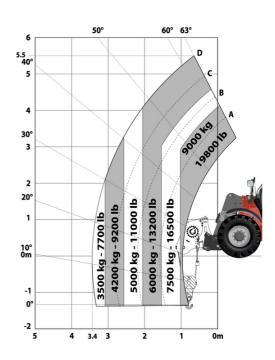


MHT-X 790 Mining - Load chart

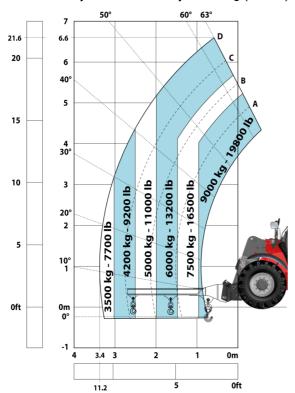
Machine on tyres with forks LC 600 mm Metric



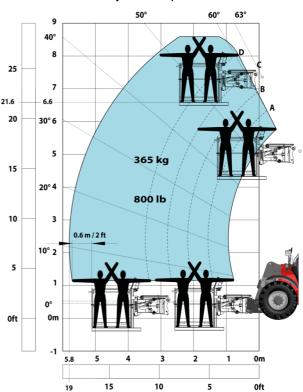
Machine on tyres with winch 9000 kg (Metric)



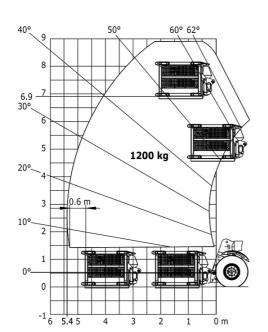
Machine on tyres with 3-hook jib 9000 kg (Metric)



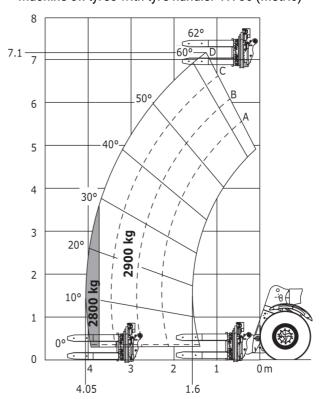
Machine on tyres with platform Metric



Machine on tyres with underground mining platform (Metric)

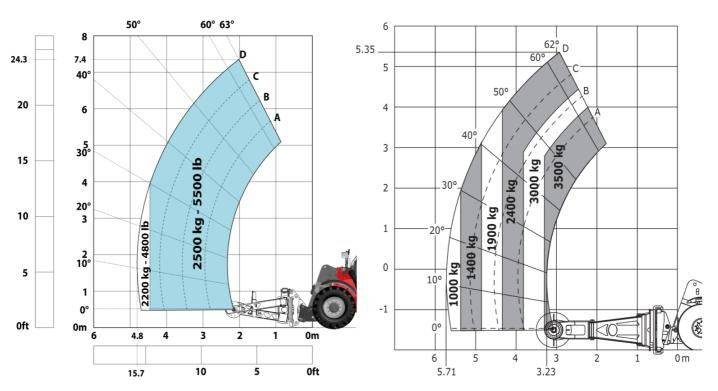


Machine on tyres with tyre handler TH 35 (Metric)

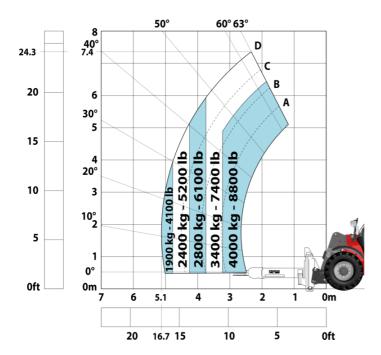


Machine on tyres with tyre handler TH 49 (Metric)

Machine on tyres with tyre handler TH 51 (Metric)



Machine on tyres with cylinder handler CH 4 (Metric)



Mining Specifications

	MHT-X 790 Mining
Lifting function	
Clamp predisposition (controls from cabin)	S
Comfort Ride Control (CRC) boom suspension	0
Working platform predisposition with remote control	0
Lighting	
Brake Lights ON When Park Brake ON	S
Flat Led Rotating Beacon	S
LED Flashing Lights On Cabin (Marker Lights)	S
LED tramming lights	S
LED work lights on the boom (x2)	S
LED working lights on cab (x4: 2 front + 2 rear)	S
Motorization/Power	
Exhaust fume purification system	S
Hydraulic hose sleeve burst protection	0
Radiator safety cap	S
Operator station	
Roof and Windshield Guard	S
Other options	
Battery + Starter Isolators + Jump Start Receptacle	S
Secondary functions	
Automatic Greasing System (AGS) - chassis + boom	0
Security	
"Guardian Angel" System Level 1	S
360° visibility safety system	S
Boom cylinder lock	\$
Emergency steering	0
Emergency stop: 1 in cab, 2 on external	S
Extinguisher brackets (x3)	S
Fire suppression system	0
Fuse board protection - MHT's	S
High visibility reflective strips	S
Loose wheel nut indicators	S
Marking - Warning & Danger decals	\$
Mining protection grids: right, left and back windows	S
Negative brakes on front & rear axles	S
Rear and lateral camera with cab screen	S
Steel Protection Guards on all working and road lights	S
System with attachments recognition (E-reco)	S
Wheel chocks	S

Equipment

Standard

"Guardian Angel" System Level 1

360° visibility safety system

Battery + Starter Isolators + Jump Start Receptacle

Boom cylinder lock

Brake Lights ON When Park Brake ON

Clamp predisposition (controls from cabin)

Emergency stop: 1 in cab, 2 on external

Exhaust fume purification system

Extinguisher brackets (x3)

Flat Led Rotating Beacon

Fuse board protection - MHT's

High visibility reflective strips

LED Flashing Lights On Cabin (Marker Lights)

LED tramming lights

LED work lights on the boom (x2)

LED working lights on cab (x4: 2 front + 2 rear)

Loose wheel nut indicators

Marking - Warning & Danger decals

Mining protection grids: right, left and back windows

Negative brakes on front & rear axles

Radiator safety cap

Rear and lateral camera with cab screen

Roof and Windshield Guard

Steel Protection Guards on all working and road lights

System with attachments recognition (E-reco)

Wheel chocks

Optional

Automatic Greasing System (AGS) - chassis + boom

Comfort Ride Control (CRC) boom suspension

Emergency steering

Fire suppression system

Hydraulic hose sleeve burst protection

Working platform predisposition with remote control





Head Office

B.P. 249 - 430 rue de l'Aubinière 44150 Ancenis Cedex - France Tel: +33 (0)2 40 09 10 11 - Fax: +33 (0)2 40 09 10 97 www.manitou.com



This publication provides a description of the configuration versions and options for Manitou products, which may differ for equipment. The equipment presented in this brochure may be part of a series, as an option, or it may not be available, depending on the versions. Manitou reserves the right, at any time and without notice, to amend the specifications described and represented. The specifications provided do not bind the manufacturer. For more details, please contact your Manitou agent. This is not a contractually binding document. The presentation of the products is not contractually binding. List of specifications non-exhaustive. The logos as well as the visual identity of the company are owned by Manitou and cannot be used without authorisation. All rights reserved. The photos and diagrams contained in this brochure are only provided for consultation and information purposes.

MANITOU BF SA - Limited company with board of directors - Share capital: 39,668,399 euros - 857 802 508 RCS Nantes