Technical sheet:

MHT-X 790 MINING

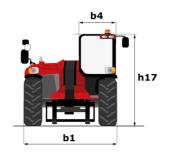


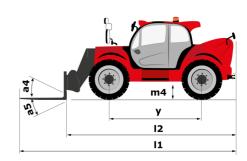


Capacities		Metric	
Max. capacity		9000 kg	
oad center of gravity	c	600 mm	
fax. lifting height		6.80 m	
Max. outreach		3.70 m	
Veight and dimensions			
nladen weight (with forks)	1	3160 kg	
round clearance	m4	0.44 m	
/heelbase	у	2.87 m	
ength to face of forks		5.21 m	
verall width	b1	2.47 m	
verall height	h17	2.50 m	
verall cab width	b4	0.93 m	
ilt-down angle	a5	125 °	
ilt-up angle	a4	12 °	
external turning radius (over tyres)		4.89 m	
orks length / width / section		200 mm / 60 mm	
Vheels			
tandard tires	44:	5/65 R22,5	
lumber of front wheels / rear wheels		2/2	
teering wheels (front / rear)		2/2	
Drive wheels (front / rear)		2/2	
Steering mode	2 wheel steer 4	2 wheel steer, 4 wheel steer, Crab mode	
ingine	2 micor otech, i	micel occup oldo mode	
ingine brand	Jo	John Deere	
ingine norm		Stage IIIA	
lumber of cylinders / Capacity of cylinders	4 -	4 - 4567 cm³	
C. Engine power rating / Power		143 Hp / 105 kW	
Max. torque / Engine rotation		602 Nm@1500 rpm	
ingine cooling system		Water	
Battery voltage		12 V	
Drawbar pull	10	10905 daN	
Transmission			
ransmission type	H	Hydrostatic	
lumber of gears (forward / reverse)		2/2	
Max. travel speed		35 km/h	
Parking brake		Automatic negative parking brake	
		Oil-immersed multi-discs braking on front & rear	
Service brake		axles	
lydraulics			
Hydraulic pump type	Variable di	splacement pump	
Hydraulic flow - Pressure	185 /	min - 270 bar	
ank capacities			
ingine oil		13 I	
lydraulic oil		151 I	
uel tank		165 l	
loise and vibration			
loise at driving position (LpA)		79.70 dB	
loise to environment (LwA)		103 dB	
/ibration on hands/arms	<	2.50 m/s²	
Miscellaneous			
Safety / Safety cab homologation	Standard EN 15000	- ROPS - FOPS level 2 cab	

MHT-X 790 Mining - Dimensional drawing

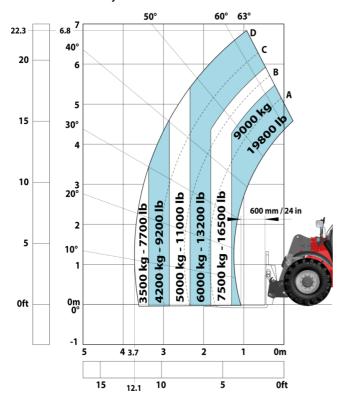




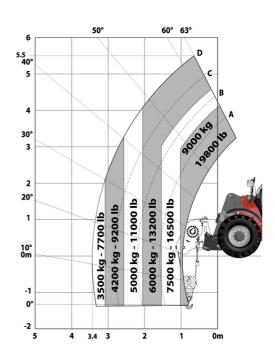


MHT-X 790 Mining - Load chart

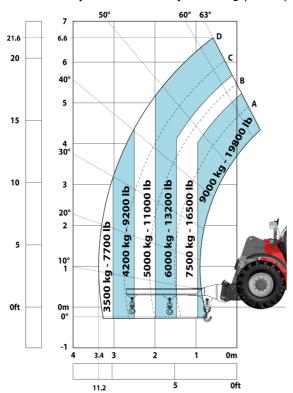
Machine on tyres with forks LC 600 mm Metric



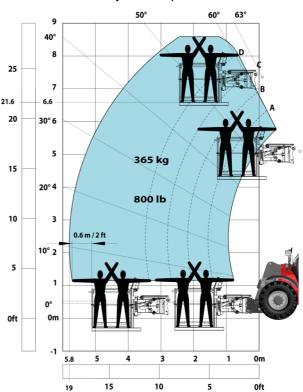
Machine on tyres with winch 9000 kg (Metric)



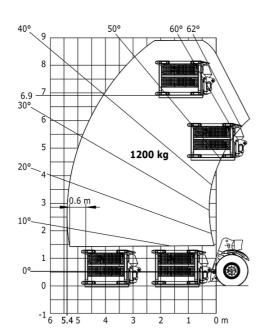
Machine on tyres with 3-hook jib 9000 kg (Metric)



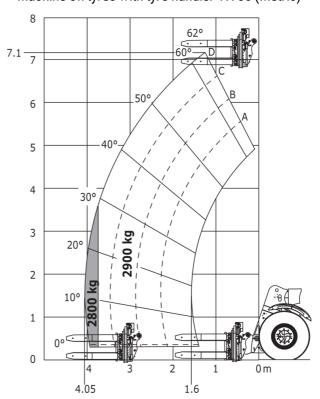
Machine on tyres with platform Metric



Machine on tyres with underground mining platform (Metric)

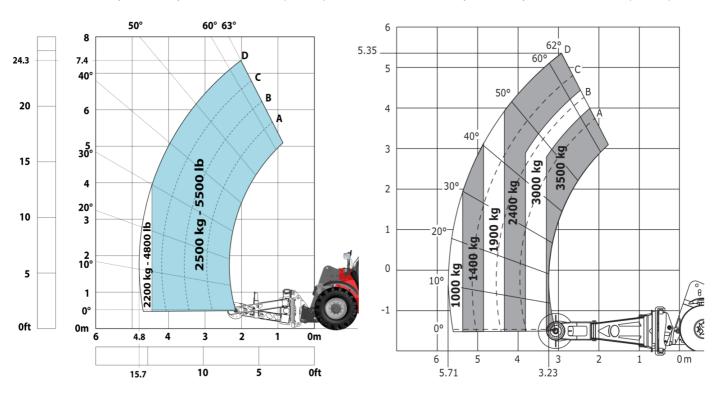


Machine on tyres with tyre handler TH 35 (Metric)

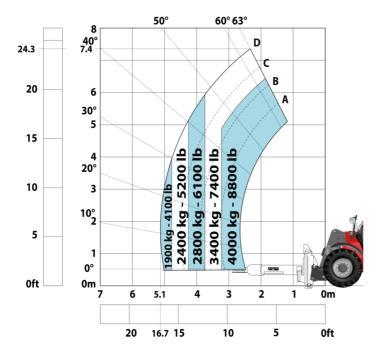


Machine on tyres with tyre handler TH 49 (Metric)

Machine on tyres with tyre handler TH 51 (Metric)



Machine on tyres with cylinder handler CH 4 (Metric)



Mining Specifications

	MHT-X 790 Mining
Lifting function	
Clamp predisposition (controls from cabin)	S
Comfort Ride Control (CRC) boom suspension	0
Working platform predisposition with remote control	0
Lighting	
Brake Lights ON When Park Brake ON	S
Flat Led Rotating Beacon	S
LED Flashing Lights On Cabin (Marker Lights)	S
LED tramming lights	S
LED work lights on the boom (x2)	S
LED working lights on cab (x4 : 2 front + 2 rear)	S
Motorization/Power	
Exhaust fume purification system	S
Hydraulic hose sleeve burst protection	0
Radiator safety cap	S
Operator station	
Roof and Windshield Guard	S
Other options	
Battery + Starter Isolators + Jump Start Receptacle	S
Secondary functions	
Automatic Greasing System (AGS) - chassis + boom	0
Security	
"Guardian Angel" System Level 1	S
360° visibility safety system	S
Boom cylinder lock	S
Emergency steering	0
Emergency stop: 1 in cab, 2 on external	S
Extinguisher brackets (x3)	S
Fire suppression system	0
Fuse board protection - MHT's	S
High visibility reflective strips	S
Loose wheel nut indicators	S
Marking - Warning & Danger decals	S
Mining protection grids: right, left and back windows	S
Negative brakes on front & rear axles	S
Rear and lateral camera with cab screen	S
Steel Protection Guards on all working and road lights	S
System with attachments recognition (E-reco)	S
Wheel chocks	S

Equipment

Standard

"Guardian Angel" System Level 1

360° visibility safety system

Battery + Starter Isolators + Jump Start Receptacle

Boom cylinder lock

Brake Lights ON When Park Brake ON

Clamp predisposition (controls from cabin)

Emergency stop: 1 in cab, 2 on external

Exhaust fume purification system

Extinguisher brackets (x3)

Flat Led Rotating Beacon

Fuse board protection - MHT's

High visibility reflective strips

LED Flashing Lights On Cabin (Marker Lights)

LED tramming lights

LED work lights on the boom (x2)

LED working lights on cab (x4: 2 front + 2 rear)

Loose wheel nut indicators

Marking - Warning & Danger decals

Mining protection grids: right, left and back windows

Negative brakes on front & rear axles

Radiator safety cap

Rear and lateral camera with cab screen

Roof and Windshield Guard

Steel Protection Guards on all working and road lights

System with attachments recognition (E-reco)

Wheel chocks

Optional

Automatic Greasing System (AGS) - chassis + boom

Comfort Ride Control (CRC) boom suspension

Emergency steering

Fire suppression system

Hydraulic hose sleeve burst protection

Working platform predisposition with remote control





Head Office

B.P. 249 - 430 rue de l'Aubinière 44150 Ancenis Cedex - France Tel: +33 (0)2 40 09 10 11 - Fax: +33 (0)2 40 09 10 97 www.manitou.com



This publication provides a description of the configuration versions and options for Manitou products, which may differ for equipment. The equipment presented in this brochure may be part of a series, as an option, or it may not be available, depending on the versions. Manitou reserves the right, at any time and without notice, to amend the specifications described and represented. The specifications provided do not bind the manufacturer. For more details, please contact your Manitou agent. This is not a contractually binding document. The presentation of the products is not contractually binding. List of specifications non-exhaustive. The logos as well as the visual identity of the company are owned by Manitou and cannot be used without authorisation. All rights reserved. The photos and diagrams contained in this brochure are only provided for consultation and information purposes.

MANITOU BF SA - Limited company with board of directors - Share capital: 39,668,399 euros - 857 802 508 RCS Nantes