Technical sheet :

MHT-X 790 MINING



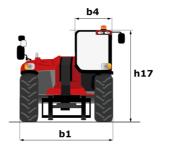


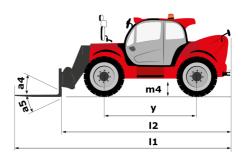
мнт-х 790 мінінд Created on May 4, 2024 at 4:32:10 PM UTC

Capacities		Metric	
Max. capacity		9000 kg	
Load center of gravity	C	600 mm	
Max. lifting height		6.80 m	
Max. outreach		3.70 m	
Weight and dimensions		0.70 1.1	
Unladen weight (with forks)		13160 kg	
Ground clearance	m4	0.44 m	
Wheelbase	у	2.87 m	
Length to face of forks	12	5.21 m	
Overall width	b1	2.47 m	
Overall height	h17	2.50 m	
Overall cab width	b4	0.93 m	
Tilt-down angle	a5	125 °	
Tilt-up angle	a4	12 °	
External turning radius (over tyres)	Wa1	4.89 m	
Forks length / width / section	l/e/s	1200 mm x 200 mm / 60 mm	
Wheels			
Standard tires		445/65 R22,5	
Number of front wheels / rear wheels		2/2	
Steering wheels (front / rear)		2/2	
Drive wheels (front / rear)		2/2	
Steering mode	2 wh	eel steer, 4 wheel steer, Crab mode	
Engine			
Engine brand		John Deere	
Engine norm		Stage IIIA	
Number of cylinders / Capacity of cylinders		4 - 4567 cm ³	
I.C. Engine power rating / Power		143 Hp / 105 kW	
Max. torque / Engine rotation		602 Nm@1500 rpm	
Engine cooling system		Water	
Battery voltage		12 V	
Drawbar pull		10905 daN	
Transmission			
Transmission type		Hydrostatic	
Number of gears (forward / reverse)		2/2	
Max. travel speed		35 km/h	
Parking brake	A	utomatic negative parking brake	
Service brake	Oil-imme	ersed multi-discs braking on front & rear	
		axles	
Hydraulics			
Hydraulic pump type		Variable displacement pump	
Hydraulic flow - Pressure		185 l/min - 270 bar	
Tank capacities			
Engine oil		13	
Hydraulic oil		151 l	
Fuel tank		165 l	
Noise and vibration			
Noise at driving position (LpA)		79.70 dB	
Noise to environment (LwA)		103 dB	
Vibration on hands/arms		< 2.50 m/s²	
Miscellaneous			
Safety / Safety cab homologation	Standa	rd EN 15000 - ROPS - FOPS level 2 cab	

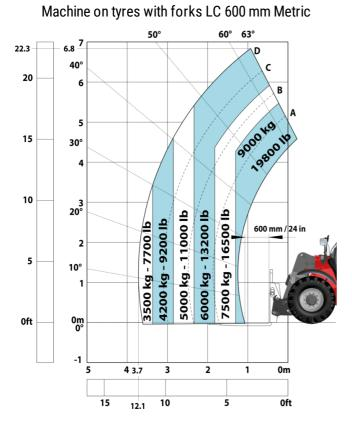
MHT-X 790 Mining - Dimensional drawing



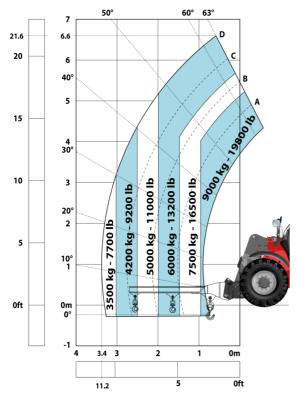




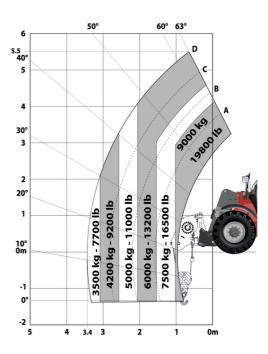
MHT-X 790 Mining - Load chart



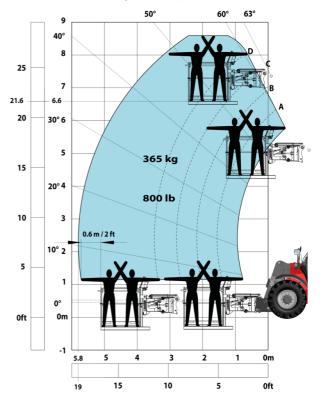
Machine on tyres with 3-hook jib 9000 kg (Metric)



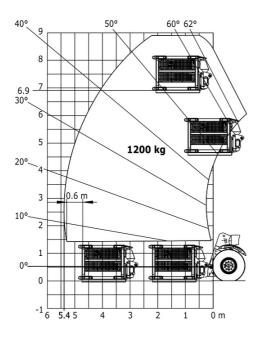
Machine on tyres with winch 9000 kg (Metric)



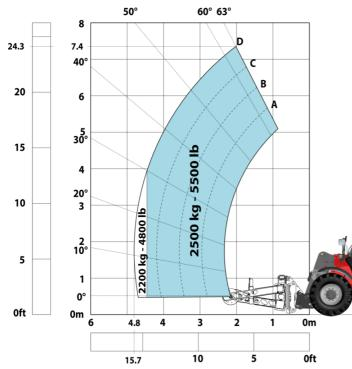
Machine on tyres with platform Metric



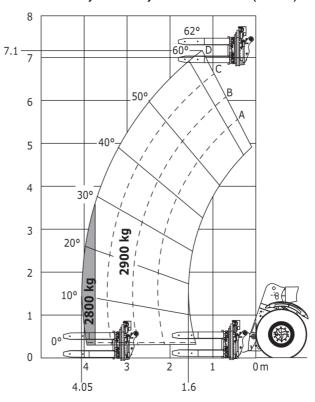
Machine on tyres with underground mining platform (Metric)



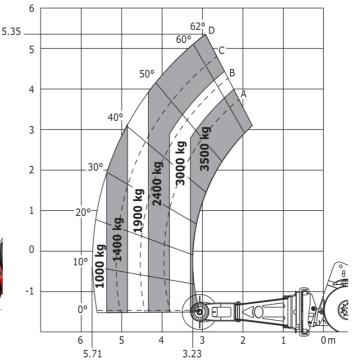
Machine on tyres with tyre handler TH 49 (Metric)



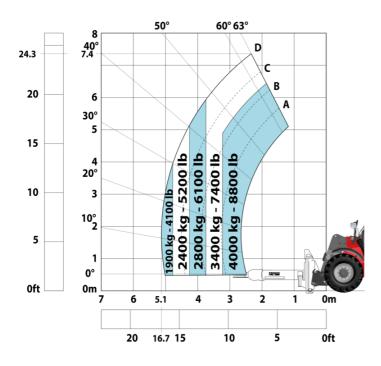
Machine on tyres with tyre handler TH 35 (Metric)



Machine on tyres with tyre handler TH 51 (Metric)



Machine on tyres with cylinder handler CH 4 (Metric)



Mining Specifications

Lifting function	
Clamp predisposition (controls from cabin)	S
Comfort Ride Control (CRC) boom suspension	0
Working platform predisposition with remote control	0
Lighting	
Brake Lights ON When Park Brake ON	S
Flat Led Rotating Beacon	S
LED Flashing Lights On Cabin (Marker Lights)	S
LED tramming lights	S
LED work lights on the boom (x2)	S
LED working lights on cab (x4 : 2 front + 2 rear)	S
Motorization/Power	
Exhaust fume purification system	S
Hydraulic hose sleeve burst protection	0
Radiator safety cap	S
Operator station	
Roof and Windshield Guard	S
Other options	
Battery + Starter Isolators + Jump Start Receptacle	S
Secondary functions	
Automatic Greasing System (AGS) - chassis + boom	0
Security	
"Guardian Angel" System Level 1	S
360° visibility safety system	S
Boom cylinder lock	S
Emergency steering	0
Emergency stop: 1 in cab, 2 on external	S
Extinguisher brackets (x3)	S
Fire suppression system	0
Fuse board protection - MHT's	S
High visibility reflective strips	S
Loose wheel nut indicators	S
Marking - Warning & Danger decals	S
Mining protection grids: right, left and back windows	S
Negative brakes on front & rear axles	S
Rear and lateral camera with cab screen	S
Steel Protection Guards on all working and road lights	S
System with attachments recognition (E-reco)	S
Wheel chocks	S

Equipment

Standard
"Guardian Angel" System Level 1
360° visibility safety system
Battery + Starter Isolators + Jump Start Receptacle
Boom cylinder lock
Brake Lights ON When Park Brake ON
Clamp predisposition (controls from cabin)
Emergency stop: 1 in cab, 2 on external
Exhaust fume purification system
Extinguisher brackets (x3)
Flat Led Rotating Beacon
Fuse board protection - MHT's
High visibility reflective strips
LED Flashing Lights On Cabin (Marker Lights)
LED tramming lights
LED work lights on the boom (x2)
LED working lights on cab (x4 : 2 front + 2 rear)
Loose wheel nut indicators
Marking - Warning & Danger decals
Mining protection grids: right, left and back windows
Negative brakes on front & rear axles
Radiator safety cap
Rear and lateral camera with cab screen
Roof and Windshield Guard
Steel Protection Guards on all working and road lights
System with attachments recognition (E-reco)
Wheel chocks

Optional

 Automatic Greasing System (AGS) - chassis + boom

 Comfort Ride Control (CRC) boom suspension

 Emergency steering

 Fire suppression system

 Hydraulic hose sleeve burst protection

 Working platform predisposition with remote control



Head Office B.P. 249 - 430 rue de l'Aubinière 44150 Ancenis Cedex - France Tel: +33 (0)2 40 09 10 11 - Fax: +33 (0)2 40 09 10 97 www.manitou.com



This publication provides a description of the configuration versions and options for Manitou products, which may differ for equipment. The equipment presented in this brochure may be part of a series, as an option, or it may not be available, depending on the versions. Manitou reserves the right, at any time and without notice, to amend the specifications described and represented. The specifications provided do not bind the manufacturer. For more details, please contact your Manitou agent. This is not a contractually binding document. The presentation of the products is not contractually binding. List of specifications non-exhaustive. The logos as well as the visual identity of the company are owned by Manitou and cannot be used without authorisation. All rights reserved. The photos and diagrams contained in this brochure are only provided for consultation and information purposes.

MANITOU BF SA - Limited company with board of directors - Share capital: 39,668,399 euros - 857 802 508 RCS Nantes