Technical sheet:

MRT 1645 115

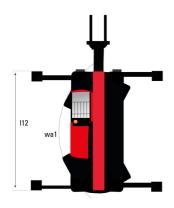
VISION

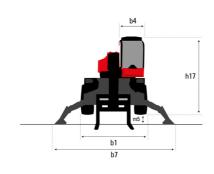


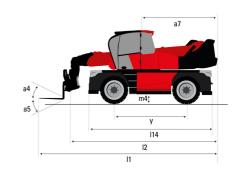


	MRT 1645 115 Created on August	1, 2025 at 6:10 PM U
Capacities		Metric
Max. capacity		4500 kg
Max. lifting height		15.80 m
Maximum outreach		13.50 m
Weight and dimensions		
Overall length (with forks)	l1	7.58 m
Length to face of forks		6.38 m
Overall width		2.42 m
Overall height		3.04 m
Overall cab width		0.96 m
Ground clearance		0.37 m
Vheelbase		2.43 m
	У	
ilt-up angle	a4	12 °
ïlt-down angle	a5	105°
Turnet rotation		400 °
Overall weight		3305 kg
orks length / width / section	I / e / s 1200 mm x	125 mm x 50 mm
Vheels		
tandard tires	4	05/70-20
rive wheels (front / rear)		2/2
teering mode	2 wheel steer, 4	wheel steer, Crab mode
tabilisers		
tabilizers Type	V	ling Type
Controls with stabs	Stabs Commands	Individual or Simultaneous
ingine		
ingine brand		Deutz
ngine norm	Sta	ge V, Tier 4
ngine model		CD 3.6 L4
C. Engine power rating / Power		Hp / 85 kW
Max. torque / Engine rotation (min)		m @ 1600 rpm
lumber of cylinders - Capacity of cylinders		3620 cm³
Engine cooling system		iter cooled
Electric circuit		ner coolea
lumber of batteries / Battery voltage		2 x 12 V
2V Battery capacity		120 Ah
lattery starting current		EN)850 A
Transmission		
ransmission type	Н	ydrostatic
lumber of gears (forward / reverse)		2/2
fax. travel speed		40 km/h
rawbar pull		700 daN
arking brake	Automatic ne	gative parking brake
Service brake	Oil-immersed multi-	discs braking on front & rea
		axles
Performances Performances		
Gradeability (laden / unladen)	46.60	0 % / 50.90 %
lydraulics		
lydraulic pump type		splacement pump
lydraulic flow	1	16 l/min
ydraulic Pressure		275 bar
ank capacities		
ngine oil		11
uel tank		130 l
iesel Exhaust fluid (AdBlue® type)		11 I
oise and vibration		
oise at driving position (LpA)		68 dB
loise to environment (LwA)		106 dB
ibration on hands/arms		2.50 m/s ²
discellaneous		2.00 111/0
		2/2
teering wheels (front / rear)		
Controls	2	Joysticks
Cab certification		PS - FOPS level 2

MRT 1645 115 - Dimensional drawing







Other data	
Length of frame	
Wheelbase	
Ground clearance	
Counterweight offset (turret at 90°)	
Tilt-up angle	
Tilt-down angle	
Overall length at stabilisers	
External turning radius (over tyres)	
Overall width with stabilisers extended	
Overall height	
Ground clearance under front tires on stabilizers	

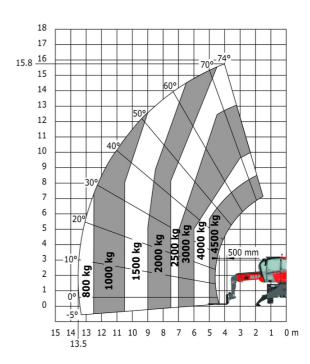
	Metric
114	4.67 m
у	2.43 m
m4	0.37 m
a7	2.50 m
a4	12 °
a5	105 °
l12	4.41 m
Wa1	3.92 m
b7	4.01 m
h17	3.04 m
m5	0.18 m

MRT 1645 115 - Load chart

Machine on tires with forks Metric

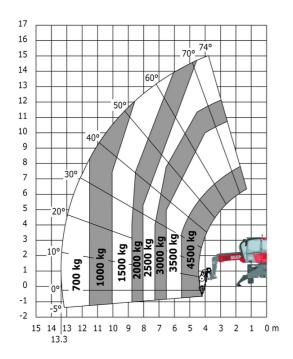
18 17 16 15.6 15 14 13 12 40 10 8 2000 kg 1500 kg 6 1000 kg 5 650 kg 400 kg 300 kg 3 10° 15 14 13 12 11 10 9 8 7 6 5 4 3 2 1 0 m

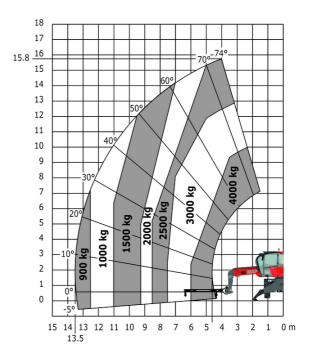
Machine on lowered stabilisers with forks Metric



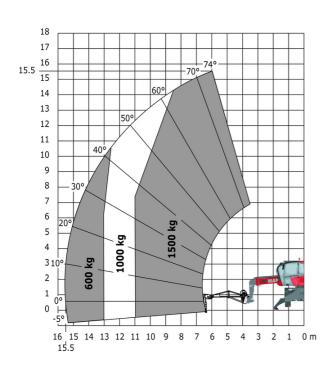
Machine on lowered stabilisers with winch 5000 kg Metric

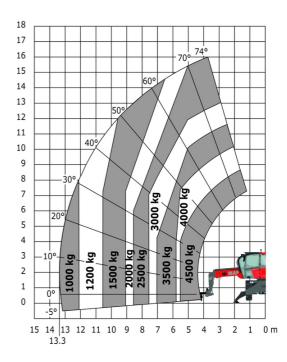
Machine on lowered stabilisers with 4000 kg jib (Metric)



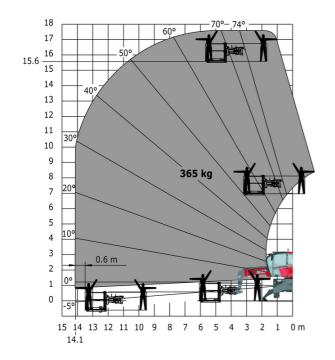


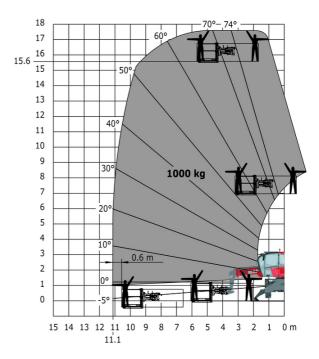
Machine on lowered stabilisers with 1500 kg jib with winch Machine on lowered stabilisers with hook 5000 kg (Metric) (Metric)





Machine on lowered stabilisers with 365 kg platform Metric Machine on lowered stabilisers with 1000 kg platform Metric









Head Office

B.P. 249 - 430 rue de l'Aubinière 44150 Ancenis Cedex - France Tel: +33 (0)2 40 09 10 11 - Fax: +33 (0)2 40 09 10 97 www.manitou.com



This publication provides a description of the configuration versions and options for Manitou products, which may differ for equipment. The equipment presented in this brochure may be part of a series, as an option, or it may not be available, depending on the versions. Manitou reserves the right, at any time and without notice, to amend the specifications described and represented. The specifications provided do not bind the manufacturer. For more details, please contact your Manitou agent. This is not a contractually binding document. The presentation of the products is not contractually binding. List of specifications non-exhaustive. The logos as well as the visual identity of the company are owned by Manitou and cannot be used without authorisation. All rights reserved. The photos and diagrams contained in this brochure are only provided for consultation and information purposes.

MANITOU BF SA - Limited company with board of directors - Share capital: 39,668,399 euros - 857 802 508 RCS Nantes