Technical sheet:

MRT 1645 75

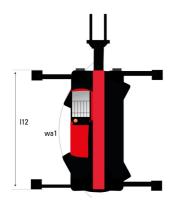
VISION

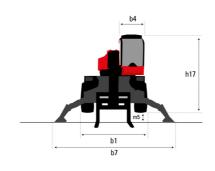


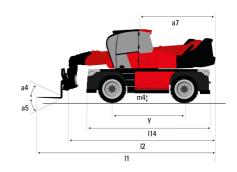


| Canacities | 11.00 | |
|--|---------------------------------------|--------------------|
| Capacities | Metric | |
| Max. capacity | 4500 kg | |
| lax. lifting height | 15.80 m | |
| lax. outreach | 13.50 m | |
| leight and dimensions | | |
| verall length (with forks) | I1 7.58 m | |
| ength to face of forks | l2 6.38 m | |
| verall width | b1 2.42 m | |
| verall height | h17 3.04 m | |
| verall cab width | b4 0.96 m | |
| round clearance | m4 0.37 m | |
| heelbase | y 2.43 m | |
| It-up angle | a4 12° | |
| It-down angle | a5 105° | |
| urret rotation | 400 ° | |
| verall weight | 13305 kg | |
| orks length / width / section | I / e / s 1200 mm x 125 mm | |
| heels | 1,70,70 1250 mm x 125 mm | X 00 11111 |
| andard tires | 405/70-20 | |
| ive wheels (front / rear) | 2/2 | |
| eering mode | 2 wheel steer, 4 wheel st | oor Crah mada |
| - | 2 wheel steer, 4 wheel st | eer, Crab mode |
| abilisers | W. T | |
| labs Type | Wing Type | |
| ontrols with stabs | Stabs Commands Individua | l or Simultaneous |
| ngine | | |
| ngine brand | Deutz | |
| ngine norm | Stage V / Tie | |
| gine model | TCD 3.6 L4 | ţ |
| C. Engine power rating / Power | 75 Hp / 55.40 | kW |
| ax. torque / Engine rotation (min) | 405 Nm @ 1300 |) rpm |
| umber of cylinders - Capacity of cylinders | 4 - 3620 cm | 13 |
| ngine cooling system | Water coole | d |
| lectric circuit | | |
| umber of batteries / Battery voltage | 2 x 12 V | |
| 2V Battery capacity | 120 Ah | |
| attery starting current | (EN)850 A | |
| ransmission | | |
| ransmission type | Hydrostatio | , |
| umber of gears (forward / reverse) | 2/2 | , |
| ax. travel speed | 25 km/h | |
| rawbar pull | 9400 daN | |
| | Automatic negative pa | |
| arking brake | | * |
| ervice brake | Oil-immersed multi-discs bra axles | king on front & re |
| erformances | | |
| radeability (laden / unladen) | 44.50 % / 44.5 | i0 % |
| ydraulics | 11100-107-1110 | 0 10 |
| ydraulic pump type | Variable displacem | ont numn |
| | | |
| ydraulic flow | 116 I/min | |
| ydraulic Pressure | 275 bar | |
| ank capacities | | |
| ngine oil | 111 | |
| rdraulic oil | 144 | |
| ıel tank | 130 l | |
| pise and vibration | | |
| oise at driving position (LpA) | 68 dB | |
| oise to environment (LwA) | 106 dB | |
| ibration to whole hand/arm | < 2.50 m/s | 2 |
| liscellaneous | | |
| teering wheels (front / rear) | 2/2 | |
| ontrols | 2 Joystick | \$ |
| afety cab homologation | ROPS - FOPS leve | |
| arety can nomologation ttachment recognition system (E-Reco) | KUPS - FUPS leve | I Z CdU |

MRT 1645 75 - Dimensional drawing





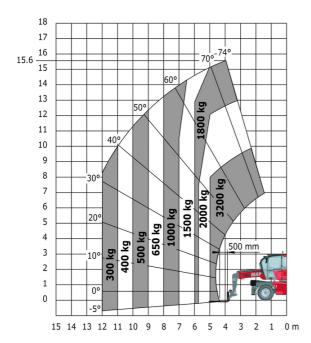


| Other data | |
|---|--|
| Length of frame | |
| Wheelbase | |
| Ground clearance | |
| Counterweight offset (turret at 90°) | |
| Tilt-up angle | |
| Tilt-down angle | |
| Overall length at stabilisers | |
| External turning radius (over tyres) | |
| Overall width with stabilisers extended | |
| Overall height | |
| Ground clearance under front tires on stabilizers | |

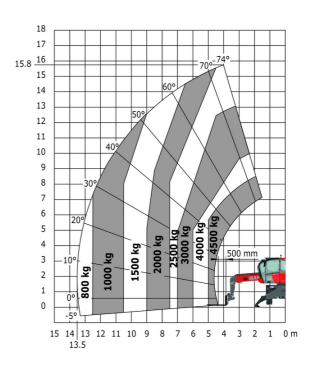
| | Metric |
|-----|--------|
| l14 | 4.67 m |
| у | 2.43 m |
| m4 | 0.37 m |
| a7 | 2.50 m |
| a4 | 12 ° |
| a5 | 105 ° |
| l12 | 4.41 m |
| Wa1 | 3.92 m |
| b7 | 4.01 m |
| h17 | 3.04 m |
| m5 | 0.18 m |

MRT 1645 75 - Load chart

Machine on tyres with forks Metric

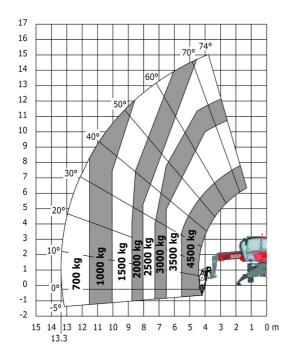


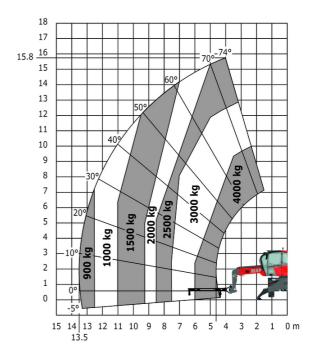
Machine on lowered stabilisers with forks Metric



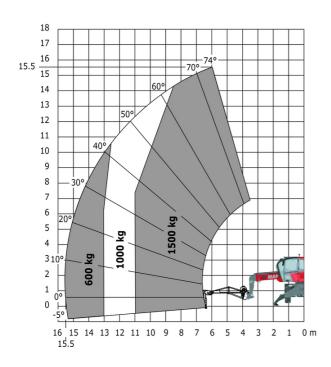
Machine on lowered stabilisers with winch 5000 kg Metric

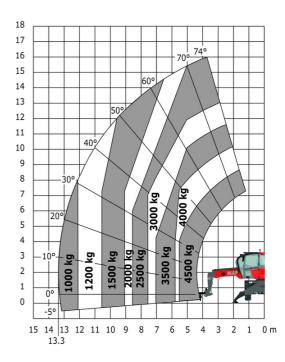
Machine on lowered stabilisers with 4000 kg jib (Metric)



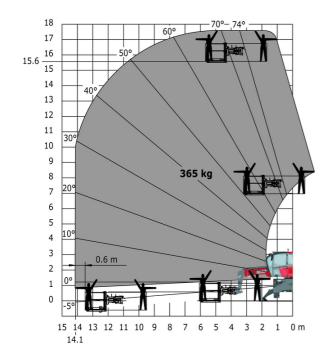


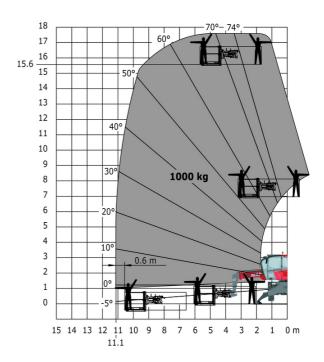
Machine on lowered stabilisers with 1500 kg jib with winch Machine on lowered stabilisers with hook 5000 kg (Metric) (Metric)





Machine on lowered stabilisers with 365 kg platform Metric Machine on lowered stabilisers with 1000 kg platform Metric









Head Office

B.P. 249 - 430 rue de l'Aubinière 44150 Ancenis Cedex - France Tel: +33 (0)2 40 09 10 11 - Fax: +33 (0)2 40 09 10 97 www.manitou.com



This publication provides a description of the configuration versions and options for Manitou products, which may differ for equipment. The equipment presented in this brochure may be part of a series, as an option, or it may not be available, depending on the versions. Manitou reserves the right, at any time and without notice, to amend the specifications described and represented. The specifications provided do not bind the manufacturer. For more details, please contact your Manitou agent. This is not a contractually binding document. The presentation of the products is not contractually binding. List of specifications non-exhaustive. The logos as well as the visual identity of the company are owned by Manitou and cannot be used without authorisation. All rights reserved. The photos and diagrams contained in this brochure are only provided for consultation and information purposes.

MANITOU BF SA - Limited company with board of directors - Share capital: 39,668,399 euros - 857 802 508 RCS Nantes