Technical sheet:

# **MRT 1845 75**

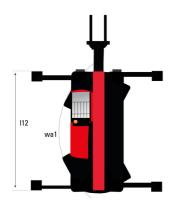
#### **VISION**

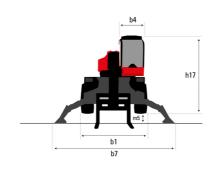


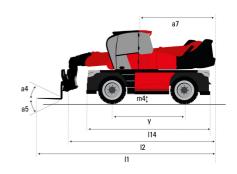


Capacities	Metric	
Max. capacity	4500 kg	
Max. lifting height	18 m	
laximum outreach	15.20 m	
/eight and dimensions		
verall length (with forks)	l1 7.26 m	
ength to face of forks	l2 6.06 m	
verall width	b1 2.42 m	
verall height	h17 3.04 m	
verall cab width	b4 0.96 m	
round clearance	m4 0.37 m	
/heelbase	у 2.43 m	
ilt-up angle	a4 10 °	
ilt-down angle	a5 107°	
urret rotation / rotation (Max.)	400 ° or 360 °	
verall weight	14100 kg	
orks length / width / section	I / e / s 1200 mm x 125 mm x 50 mm	
heels		
tandard tires	405/70-20	
rive wheels (front / rear)	2/2	
teering mode	2 wheel steer, 4 wheel steer, Crab m	ode
tabilisers		
tabilizers Type	Wing Type	
ontrols with stabs	Stabs Commands Individual or Simulta	neous
ngine		
ngine brand	Deutz	
ngine norm	Stage V, Tier 4	
ngine model	TCD 3.6 L4	
C. Engine power rating / Power	75 Hp / 55.40 kW	
fax. torque / Engine rotation (min)	405 Nm @ 1300 rpm	
umber of cylinders - Capacity of cylinders	4 - 3620 cm <sup>3</sup>	
ngine cooling system	Water cooled	
lectric circuit	Trace cooled	
umber of batteries / Battery voltage	2 x 12 V	
	2 x 1 2 v 120 Ah	
2V Battery capacity		
attery starting current	(EN)850 A	
ransmission		
ransmission type	Hydrostatic	
umber of gears (forward / reverse)	2/2	
ax. travel speed	25 km/h	
rawbar pull	9400 daN	
arking brake	Automatic negative parking brake	e
ervice brake	Oil-immersed multi-discs braking on fro	nt & rea
	axles	
erformances		
radeability (laden / unladen)	44.50 % / 44.50 %	
ydraulics		
ydraulic pump type	Variable displacement pump	
ydraulic flow	116 l/min	
ydraulic Pressure	275 bar	
ank capacities		
ngine oil	111	
uel tank	130	
oise and vibration		
oise at driving position (LpA)	68 dB	
oise to environment (LwA)	104 dB	
bration on hands/arms	< 2.50 m/s <sup>2</sup>	
liscellaneous	< 2.30 m/s²	
	0.10	
teering wheels (front / rear)	2/2	
Controls	2 Joysticks	
Cab certification	Cabin ROPS - FOPS level 2	

## MRT 1845 75 - Dimensional drawing





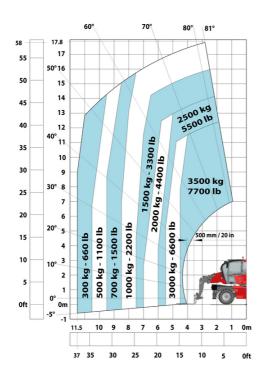


Other data	
Length of frame	
Wheelbase	
Ground clearance	
Counterweight offset (turret at 90°)	
Tilt-up angle	
Tilt-down angle	
Overall length at stabilisers	
External turning radius (over tyres)	
Overall width with stabilisers extended	
Overall height	
Ground clearance under front tires on stabilizers	

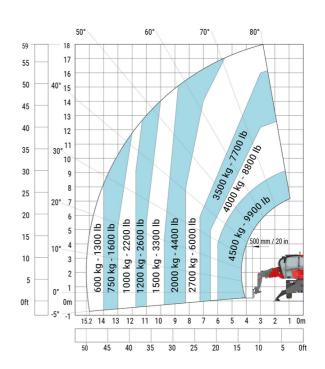
	Metric
l14	4.67 m
у	2.43 m
m4	0.37 m
a7	2.50 m
a4	10 °
a5	107 °
l12	4.41 m
Wa1	3.92 m
b7	4.01 m
h17	3.04 m
m5	0.18 m

## MRT 1845 75 - Load chart

#### Machine on tires with forks Metric

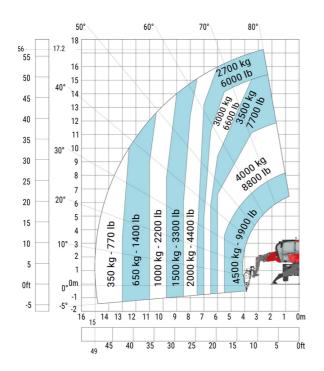



## Machine on lowered stabilisers with forks Metric



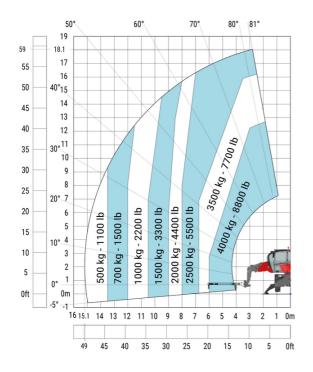
Machine on lowered stabilisers with winch 5000 kg Metric


Machine on lowered stabilisers with 1500 kg jib Metric



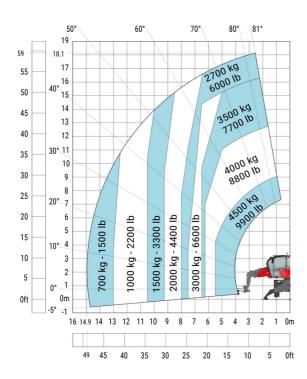


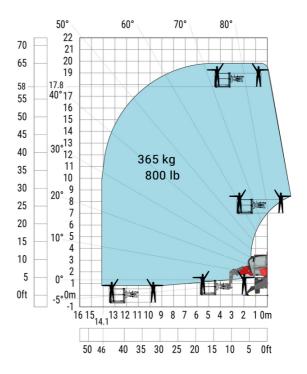
Machine on lowered stabilisers with 4000 kg jib (Metric) Machine on lowered stabilisers with 1500 kg jib with winch (Metric)



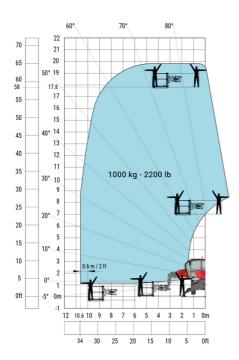


Machine on lowered stabilisers with hook 5000 kg (Metric) Machine on lowered stabilisers with 365 kg platform Metric





Machine on lowered stabilisers with 1000 kg platform Metric







#### **Head Office**

B.P. 249 - 430 rue de l'Aubinière 44150 Ancenis Cedex - France Tel: +33 (0)2 40 09 10 11 - Fax: +33 (0)2 40 09 10 97 www.manitou.com



This publication provides a description of the configuration versions and options for Manitou products, which may differ for equipment. The equipment presented in this brochure may be part of a series, as an option, or it may not be available, depending on the versions. Manitou reserves the right, at any time and without notice, to amend the specifications described and represented. The specifications provided do not bind the manufacturer. For more details, please contact your Manitou agent. This is not a contractually binding document. The presentation of the products is not contractually binding. List of specifications non-exhaustive. The logos as well as the visual identity of the company are owned by Manitou and cannot be used without authorisation. All rights reserved. The photos and diagrams contained in this brochure are only provided for consultation and information purposes.

MANITOU BF SA - Limited company with board of directors - Share capital: 39,668,399 euros - 857 802 508 RCS Nantes