Technical sheet:

MRT 1845 75

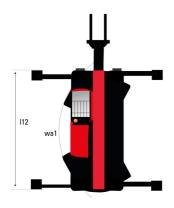
VISION

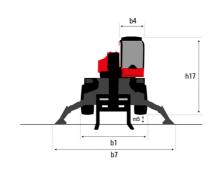




	MRT 1843 73 (I	eated on 30 April 2024 at 10:23:38
apacities		Metric
fax. capacity		4500 kg
lax. lifting height		18 m
ax. outreach		15.20 m
eight and dimensions		
verall length (with forks)	l1	7.26 m
ength to face of forks	12	6.06 m
verall width	b1	2.42 m
	h17	3.04 m
verall height verall cab width		
	b4	0.96 m
round clearance	m4	0.37 m
heelbase	у	2.43 m
It-up angle	a4	10 °
lt-down angle	a5	107 °
rret rotation / rotation (Max.)		400 ° or 360 °
verall weight		14100 kg
orks length / width / section	l / e / s	1200 mm x 125 mm x 50 mm
heels		
andard tires		405/70-20
ive wheels (front / rear)		2 / 2
eering mode		2 wheel steer, 4 wheel steer, Crab mode
abilisers		
abs Type		Wing Type
ontrols with stabs		Stabs Commands Individual or Simultaneous
ngine		Stabs Commands individual of Simultaneous
ngine brand		Deutz
•		
gine nom		Stage V / Tier 4
gine model		TCD 3.6 L4
E. Engine power rating / Power		75 Hp / 55.40 kW
ax. torque / Engine rotation (min)		405 Nm @ 1300 rpm
umber of cylinders - Capacity of cylinders		4 - 3620 cm³
ngine cooling system		Water cooled
ectric circuit		
umber of batteries / Battery voltage		2 x 12 V
2V Battery capacity		120 Ah
ittery starting current		(EN)850 A
ansmission		
ansmission type		Hydrostatic
imber of gears (forward / reverse)		2/2
ax. travel speed		25 km/h
awbar pull		9400 daN
		Automatic negative parking brake
rking brake		
ervice brake		Oil-immersed multi-discs braking on front & re axles
rformances		and
adeability (laden / unladen)		44.50 % / 44.50 %
rdraulics		44.30 % / 44.30 %
		Veriable displacement group
draulic pump type		Variable displacement pump
rdraulic flow		116 l/min
draulic Pressure		275 bar
nk capacities		
gine oil		11
draulic oil		144 I
el tank		130 I
ise and vibration		
ise at driving position (LpA)		68 dB
sise to environment (LwA)		106 dB
oration to whole hand/arm		< 2.50 m/s ²
iscellaneous		2.00 11/13
		2 / 2
eering wheels (front / rear)		
ontrols		2 Joysticks
afety cab homologation		ROPS - FOPS level 2 cab

MRT 1845 75 - Dimensional drawing







Other data
ength of frame
Vheelbase
Ground clearance
Counterweight offset (turret at 90°)
Tilt-up angle
ïlt-down angle
Overall length at stabilisers
ixternal turning radius (over tyres)
Overall width with stabilisers extended
Overall height
Ground clearance under front tires on stabilizers

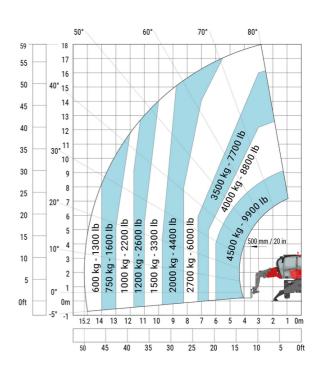
	Metric
l14	4.67 m
у	2.43 m
m4	0.37 m
a7	2.50 m
a4	10 °
a5	107 °
l12	4.41 m
Wa1	3.92 m
b7	4.01 m
h17	3.04 m
m5	0.18 m

MRT 1845 75 - Load chart

Machine on tyres with forks Metric

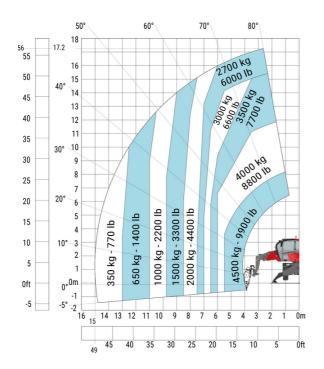
17.8 17 55 50°16 50 15 45 13 40 12 11 35 10 2000 kg - 4400 lb 30 25 20 6 20° 5 1000 kg - 2200 lb 3000 kg - 6600 lb 15 500 kg - 1100 lb 10° 3 10 2 0° 0ft 0m 10 11.5 37 35 30 25 20 15 10


Machine on lowered stabilisers with forks Metric



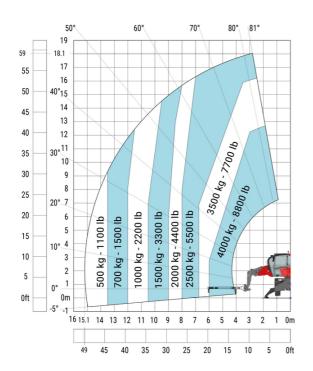
Machine on lowered stabilisers with winch 5000 kg Metric


Machine on lowered stabilisers with 1500 kg jib Metric



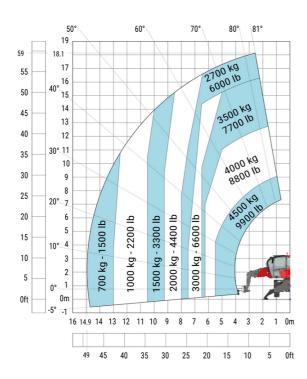


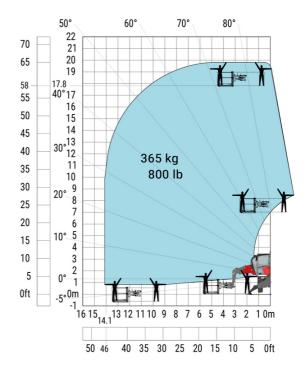
Machine on lowered stabilisers with 4000 kg jib (Metric) Machine on lowered stabilisers with 1500 kg jib with winch (Metric)



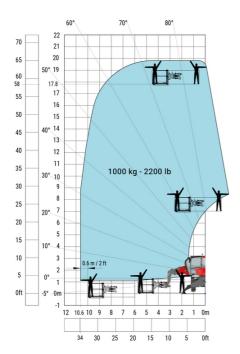


Machine on lowered stabilisers with hook 5000 kg (Metric) Machine on lowered stabilisers with 365 kg platform Metric





Machine on lowered stabilisers with 1000 kg platform Metric







Head Office

B.P. 249 - 430 rue de l'Aubinière 44150 Ancenis Cedex - France Tel: +33 (0)2 40 09 10 11 - Fax: +33 (0)2 40 09 10 97 www.manitou.com



This publication provides a description of the configuration versions and options for Manitou products, which may differ for equipment. The equipment presented in this brochure may be part of a series, as an option, or it may not be available, depending on the versions. Manitou reserves the right, at any time and without notice, to amend the specifications described and represented. The specifications provided do not bind the manufacturer. For more details, please contact your Manitou agent. This is not a contractually binding document. The presentation of the products is not contractually binding. List of specifications non-exhaustive. The logos as well as the visual identity of the company are owned by Manitou and cannot be used without authorisation. All rights reserved. The photos and diagrams contained in this brochure are only provided for consultation and information purposes.

MANITOU BF SA - Limited company with board of directors - Share capital: 39,668,399 euros - 857 802 508 RCS Nantes