Technical sheet:

MRT 1845 75

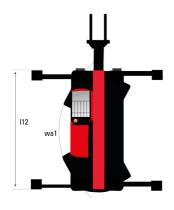
VISION

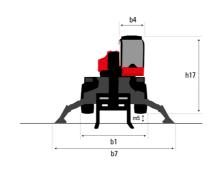


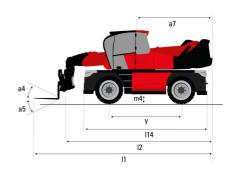


0 10	MRT 1845 75 Created on May 5, 2024 at 6:32	
Capacities	Metric	
flax. capacity	4500 kg	
lax. lifting height	18 m	
ax. outreach	15.20 m	
eight and dimensions		
verall length (with forks)	l1 7.26 m	
ength to face of forks	l2 6.06 m	
verall width	b1 2.42 m	
verall height	h17 3.04 m	
verall cab width	b4 0.96 m	
round clearance	m4 0.37 m	
heelbase	y 2.43 m	
It-up angle	a4 10 °	
It-down angle	a5 107°	
urret rotation / rotation (Max.)	400 ° or 360 °	
verall weight	14100 kg	
orks length / width / section	I / e / s 1200 mm x 125 mm x 50 n	nm
heels		
andard tires	405/70-20	
rive wheels (front / rear)	2/2	
eering mode	2 wheel steer, 4 wheel steer, Cr	ah modo
abilisers	Z wileer steer, 4 wileer steer, Cra	io inoue
abilisers abs Type	140 T	
	Wing Type	
ontrols with stabs	Stabs Commands Individual or Sin	iultaneous
ngine		
ngine brand	Deutz	
ngine norm	Stage V / Tier 4	
ngine model	TCD 3.6 L4	
C. Engine power rating / Power	75 Hp / 55.40 kW	
ax. torque / Engine rotation (min)	405 Nm @ 1300 rpm	
umber of cylinders - Capacity of cylinders	4 - 3620 cm ³	
ngine cooling system	Water cooled	
lectric circuit		
umber of batteries / Battery voltage	2 x 12 V	
2V Battery capacity	120 Ah	
attery starting current	(EN)850 A	
ransmission		
ransmission type	Hydrostatic	
umber of gears (forward / reverse)	2/2	
ax. travel speed	25 km/h	
rawbar pull	9400 daN	
arking brake	Automatic negative parking t	nrako
sikiliy blake	Oil-immersed multi-discs braking o	
ervice brake	axles	i iioiit a ie
erformances		
radeability (laden / unladen)	44.50 % / 44.50 %	
ydraulics		
ydraulic pump type	Variable displacement pur	mn
ydraulic flow	116 l/min	пр
ydraulic Pressure	275 bar	
ank capacities	-	
ngine oil	111	
ydraulic oil	1441	
uel tank	130	
oise and vibration		
oise at driving position (LpA)	68 dB	
oise to environment (LwA)	106 dB	
bration to whole hand/arm	< 2.50 m/s²	
iscellaneous		
teering wheels (front / rear)	2/2	
ontrols	2 Joysticks	
afety cab homologation	ROPS - FOPS level 2 cab	
ttachment recognition system (E-Reco)	Standard	

MRT 1845 75 - Dimensional drawing





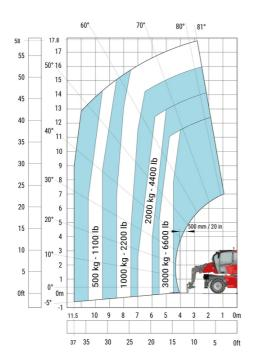


Other data
ength of frame
Vheelbase
Ground clearance
Counterweight offset (turret at 90°)
Tilt-up angle
ïlt-down angle
Overall length at stabilisers
ixternal turning radius (over tyres)
Overall width with stabilisers extended
Overall height
Ground clearance under front tires on stabilizers

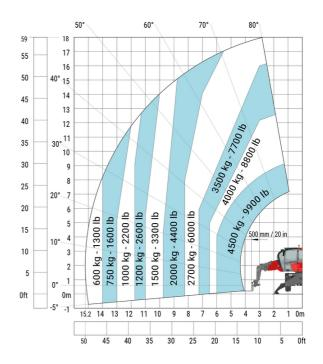
	Metric
l14	4.67 m
у	2.43 m
m4	0.37 m
a7	2.50 m
a4	10 °
a5	107 °
l12	4.41 m
Wa1	3.92 m
b7	4.01 m
h17	3.04 m
m5	0.18 m

MRT 1845 75 - Load chart

Machine on tyres with forks Metric

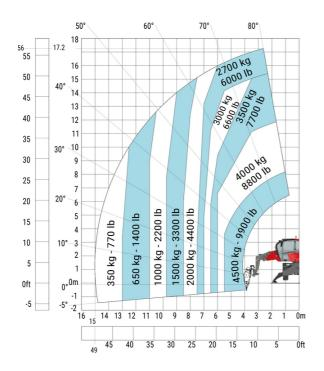



Machine on lowered stabilisers with forks Metric



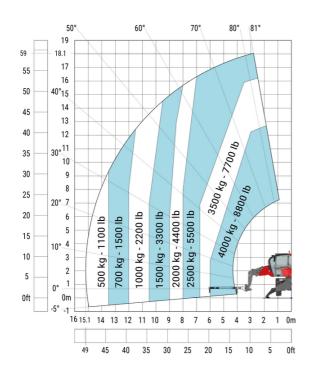
Machine on lowered stabilisers with winch 5000 kg Metric


Machine on lowered stabilisers with 1500 kg jib Metric



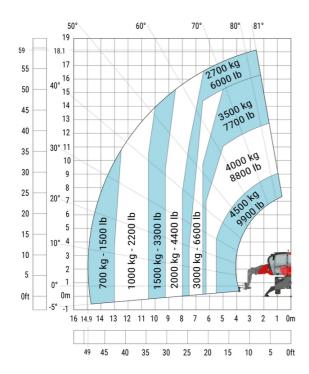


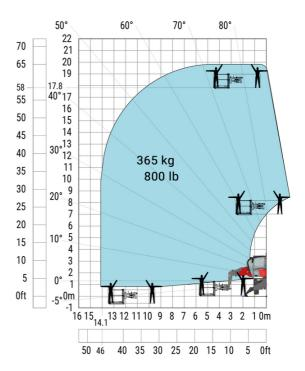
Machine on lowered stabilisers with 4000 kg jib (Metric) Machine on lowered stabilisers with 1500 kg jib with winch (Metric)



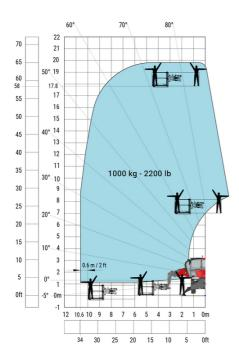


Machine on lowered stabilisers with hook 5000 kg (Metric) Machine on lowered stabilisers with 365 kg platform Metric





Machine on lowered stabilisers with 1000 kg platform Metric







Head Office

B.P. 249 - 430 rue de l'Aubinière 44150 Ancenis Cedex - France Tel: +33 (0)2 40 09 10 11 - Fax: +33 (0)2 40 09 10 97 www.manitou.com



This publication provides a description of the configuration versions and options for Manitou products, which may differ for equipment. The equipment presented in this brochure may be part of a series, as an option, or it may not be available, depending on the versions. Manitou reserves the right, at any time and without notice, to amend the specifications described and represented. The specifications provided do not bind the manufacturer. For more details, please contact your Manitou agent. This is not a contractually binding document. The presentation of the products is not contractually binding. List of specifications non-exhaustive. The logos as well as the visual identity of the company are owned by Manitou and cannot be used without authorisation. All rights reserved. The photos and diagrams contained in this brochure are only provided for consultation and information purposes.

MANITOU BF SA - Limited company with board of directors - Share capital: 39,668,399 euros - 857 802 508 RCS Nantes