Technical sheet :

MT-X 1033 A MINING



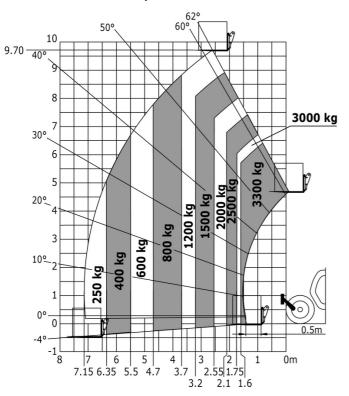


1T-X 1033 A MININ	х тозза мініна Created on 3 May 2024 at 01:54:31 UTC		
	Metric		
	3300 kg		
	9 98 m		

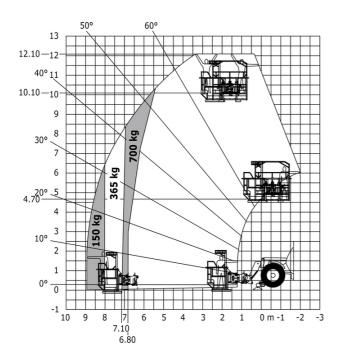
Capacities		Metric
lax. capacity		3300 kg
Aax. lifting height		9.98 m
Max. outreach		7.15 m
Breakout force with bucket		5330 daN
Neight and dimensions		
Overall length to carriage	111	4.93 m
ength to face of forks	12	4.93 m
Overall width	b1	2.25 m
Overall height	h17	2.30 m
Vheelbase	у	2.69 m
Ground clearance	m4	0.44 m
Dverall cab width	b4	0.89 m
Filt-up angle	a4	12 °
Filt-down angle	a5	114 °
External turning radius (over tyres)	Wa1	3.66 m
Jnladen weight		8570 kg
Fires type		Pneumatic
Standard tires		Alliance 400/80 - 24 - 162A8
Forks length / width / section	l/e/s	1200 mm x 125 mm / 45 mm
Performances		
ifting		6.70 s
Lowering		5.40 s
Extension		13.60 s
Retraction		8.70 s
Crowd		2.70 s
Dump		2.30 s
Engine		2.30 5
Engine brand		Perkins
Engine model		1104D-44 TA
•		
Number of cylinders / Capacity of cylinders		4 - 4400 cm ³
.C. Engine power rating - Power		101 Hp / 74.50 kW
Max. torque / Engine rotation		410 Nm @ 1400 rpm
Drawbar pull (Laden)		9100 daN
Transmission		
Fransmission type		Torque converter
Number of gears (forward / reverse)		4 / 4
Max. travel speed		27 km/h
Parking brake		Manual
Service brake		Oil-immersed multi-discs on front & rear axl
- Hydraulics		
Hydraulic pump type		Gear pump
Hydraulic flow / Pressure		106 l/min-250 bar
Tank capacities		
Ingine oil		11
Hydraulic oil		128 I
Fuel tank		120 I
loise and vibration		
loise at driving position (LpA)		76 dB
loise to environment (LwA)		104 dB
/ibration on hands/arms		< 2.50 m/s²
Viscellaneous		
Steering wheels (front / rear)		2/2
Drive wheels (front / rear)		2/2
Safety / Safety cab homologation		Standard EN 15000 / ROPS - FOPS level 2 ca

MT-X 1033 A Mining - Load chart

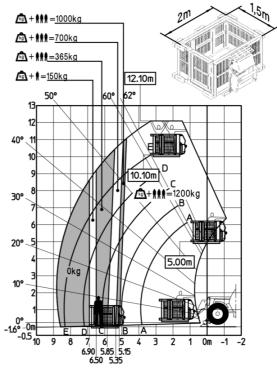
Machine on tyres with forks Metric



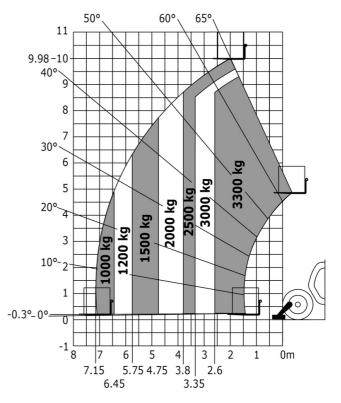
Machine on lowered stabilisers with tunneling platform (Metric)



Machine on lowered stabilisers with underground mining platform (Metric)



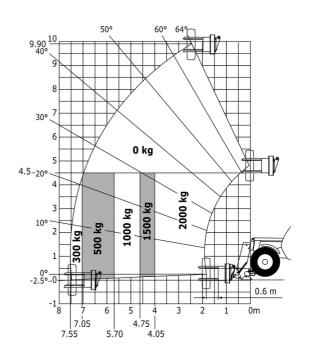
Machine on lowered stabilisers with forks Metric



Machine on tyres with tyre handler TH 33 (Metric)

60°61° 50° 10 9.5-40° 7 30° 6 0 kg 1000 kg 2000 kg 2000 kg 4.5-20° 4 500 kg 3 100 kg 109 2 1 0 0.6 m -1└ 8 | 7.60 5 4 5.45 4.30 3 2 2.65 3.30 2.20 6 0m 1

Machine on lowered stabilisers with tyre handler TH 33 (Metric)



Mining Specifications

	MT-X 1033 A Minin
Lifting function	
Clamp predisposition (controls from cabin)	0
Comfort Ride Control (CRC) boom suspension	0
Working platform predisposition with remote control	S
Lighting	
Brake Lights ON When Park Brake ON	S
Flat Led Rotating Beacon	S
LED Flashing Lights On Cabin (Marker Lights)	S
LED tramming lights	S
LED work lights on the boom (x2)	S
LED working lights on cab (x4 : 2 front + 2 rear)	S
Motorization/Power	
Exhaust fume purification system	S
Hydraulic hose sleeve burst protection	S
Metal cyclonic prefilter	S
Radiator safety cap	S
Other options	
Battery + Starter Isolators + Jump Start Receptacle	S
Secondary functions	
Automatic Greasing System (AGS) - chassis + boom	0
Security	
"Guardian Angel" System Level 1	S
Audio warning on reverse movements (lynx noise)	S
Boom cylinder lock	S
Emergency steering	S
Emergency stop: 1 in cab, 2 on external	S
Fire extinguisher	S
Fire suppression system	0
Fuse board protection - MT's	S
High visibility reflective strips	S
Loose wheel nut indicators	S
Marking - Warning & Danger decals	S
Mining protection grids: right, left and back windows	S
Negative brakes on front & rear axles	S
Rear and lateral camera with cab screen	S
Wheel chocks	S
Windshield protection grid	S



Head Office B.P. 249 - 430 rue de l'Aubinière 44150 Ancenis Cedex - France Tel: +33 (0)2 40 09 10 11 - Fax: +33 (0)2 40 09 10 97 www.manitou.com



This publication provides a description of the configuration versions and options for Manitou products, which may differ for equipment. The equipment presented in this brochure may be part of a series, as an option, or it may not be available, depending on the versions. Manitou reserves the right, at any time and without notice, to amend the specifications described and represented. The specifications provided do not bind the manufacturer. For more details, please contact your Manitou agent. This is not a contractually binding document. The presentation of the products is not contractually binding. List of specifications non-exhaustive. The logos as well as the visual identity of the company are owned by Manitou and cannot be used without authorisation. All rights reserved. The photos and diagrams contained in this brochure are only provided for consultation and information purposes.

MANITOU BF SA - Limited company with board of directors - Share capital: 39,668,399 euros - 857 802 508 RCS Nantes