Technical sheet:

MT-X 1033 MINING

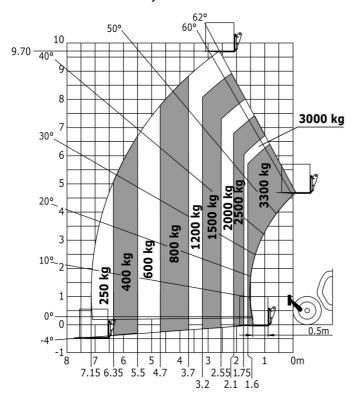




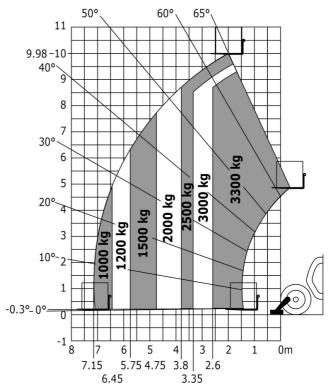
MT-X 1033 MINING Created on May 2, 2024 at 11:05:31 PM	
Metric	
3300 kg	
9.98 m	
7.15 m	
5330 daN	
I11 4.93 m	
l2 4.93 m	
b1 2.25 m	
h17 2.30 m	
y 2.69 m	
m4 0.44 m	
b4 0.89 m	
a4 12 °	
7745 kg	
7745 kg	
Pneumatic	
Alliance 400/80 - 24 - 162A8	
I / e / s 1200 mm x 125 mm / 45 mm	
6.70 s	
5.40 s	
13.60 s	
8.70 s	
2.70 s	
2.30 s	
Perkins	
1104D-44 TA	
4 - 4400 cm ³	
101 Hp / 74.50 kW	
410 Nm @ 1400 rpm	
9100 daN	
Torque converter	
4 / 4	
27 km/h	
Manual	
Oil-immersed multi-discs on front & rear axles	
Gear pump	
106 l/min-250 bar	
11	
128	
120	
1201	
76 dB	
104 dB	
< 2.50 m/s²	
< 2.30 III/S*	
2/2	
2 / 2 2 / 2 Standard EN 15000 / ROPS - FOPS level 2 cab	

MT-X 1033 Mining - Load chart

Machine on tyres with forks Metric

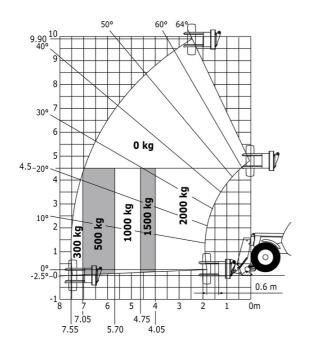


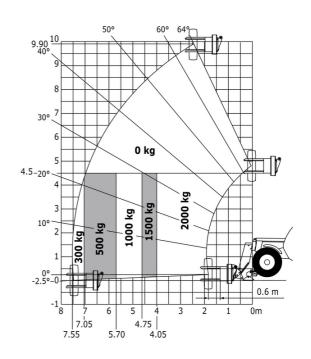
Machine on lowered stabilisers with forks Metric



Machine on tyres with tyre handler TH 33 (Metric)

Machine on lowered stabilisers with tyre handler TH 33 (Metric)





Mining Specifications

I that a fine allow	
Lifting function	l
Clamp predisposition (controls from cabin)	
Lighting	
Brake Lights ON When Park Brake ON	
Flat Led Rotating Beacon	
LED Flashing Lights On Cabin (Marker Lights)	
LED tramming lights	
LED work lights on the boom (x2)	
LED working lights on cab (x4 : 2 front + 2 rear)	
Motorization/Power	
Exhaust fume purification system	
Hydraulic hose sleeve burst protection	
Metal cyclonic prefilter	
Radiator safety cap	
Other options Control of the Control	
Battery + Starter Isolators + Jump Start Receptacle	
Secondary functions	
Automatic Greasing System (AGS) - chassis + boom	
Security	
"Guardian Angel" System Level 1	
Audio warning on reverse movements (lynx noise)	
Boom cylinder lock	
Emergency stop: 1 in cab, 2 on external	
Fire extinguisher	
Fire suppression system	
Fuse board protection - MT's	
High visibility reflective strips	
Loose wheel nut indicators	
Marking - Warning & Danger decals	
Mining protection grids: right, left and back windows	
Negative brakes on front & rear axles	
Rear and lateral camera with cab screen	
Wheel chocks	
Windshield protection grid	
mindomera protection gna	





Head Office

B.P. 249 - 430 rue de l'Aubinière 44150 Ancenis Cedex - France Tel: +33 (0)2 40 09 10 11 - Fax: +33 (0)2 40 09 10 97 www.manitou.com



This publication provides a description of the configuration versions and options for Manitou products, which may differ for equipment. The equipment presented in this brochure may be part of a series, as an option, or it may not be available, depending on the versions. Manitou reserves the right, at any time and without notice, to amend the specifications described and represented. The specifications provided do not bind the manufacturer. For more details, please contact your Manitou agent. This is not a contractually binding document. The presentation of the products is not contractually binding. List of specifications non-exhaustive. The logos as well as the visual identity of the company are owned by Manitou and cannot be used without authorisation. All rights reserved. The photos and diagrams contained in this brochure are only provided for consultation and information purposes.

MANITOU BF SA - Limited company with board of directors - Share capital: 39,668,399 euros - 857 802 508 RCS Nantes