Technical sheet :

MXT 1740 K



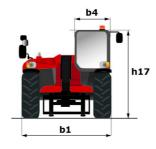


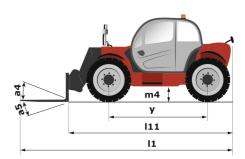


	мхт 1740 к Created on June 19, 2025 at 11:49 Р	MU
Capacities	Metric	
Max. capacity	4000 kg	
Jax. lifting height	17.40 m	
Aaximum outreach	13.48 m	
Veight and dimensions	15.46 111	
	111 6.04 m	
Iverall length to carriage	l11 6.24 m	
)verall width	b1 2.38 m	
verall height	h17 2.59 m	
/heelbase	y 2.90 m	
iround clearance	m4 390 mm	
verall cab width	b4 0.85 m	
xternal turning radius (over tyres)	Wa1 4.05 m	
nladen weight (with forks)	11425 kg	
Iverall weight	11235 kg	
orks length / width / section	l / e / s 1200 mm x 125 mm x 50 mm	
erformances		
ifting	14.30 s	
owering	10.40 s	
xtension	25.90 s	
etraction	14.10 s	
соор	4.80 s	
rowd	4.80 s	
ump	4.50 s	
ingine		
ngine brand	Kirloskar	
ngine norm	BS-IV CEV	
ngine model	4R1190TA- HT	
umber of cylinders / Capacity of cylinders	4 - 4760 cm ³	
C. Engine power rating - Power	74.50 Hp / 54.80 kW	
lax. torque / Engine rotation	400 Nm @ 1200 rpm	
rawbar pull	9500 daN	
	9500 daN 9500 daN	
rawbar pull (Laden)	9300 dan	
ransmission		
ransmission type	Torque converter with manual transmissi	on
umber of gears (forward / reverse)	4/4	
lax. travel speed	28 km/h	
lax. travel speed (may vary according to applicable regulations)	28 km/h	
arking brake	Manual	
ervice brake	Oil-immersed multi-discs braking on front a axles	≰ rear
ydraulics		
lydraulic pump type	Gear pump	
lydraulic flow / Pressure	102.50 l/min-250 bar	
ank capacities		
ydraulic oil	120	
uel tank	78.50 1	
loise and vibration		
loise at driving position (LpA)	90 dB	
loise to environment (LwA)	110 dB	
Aiscellaneous		
steering wheels (front / rear)	4 / 4	
Controls	Monolever	

MXT 1740 K - Dimensional drawing

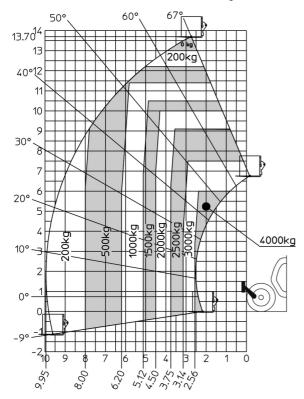




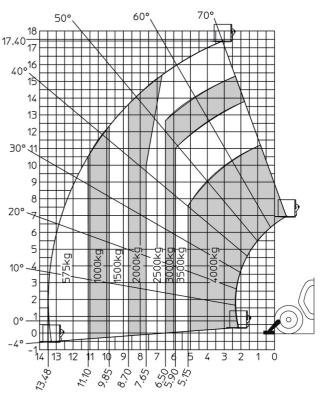


MXT 1740 K - Load chart

Machine on tires with forks - with levelling device Metric









Head Office B.P. 249 - 430 rue de l'Aubinière 44150 Ancenis Cedex - France Tel: +33 (0)2 40 09 10 11 - Fax: +33 (0)2 40 09 10 97 www.manitou.com



This publication provides a description of the configuration versions and options for Manitou products, which may differ for equipment. The equipment presented in this brochure may be part of a series, as an option, or it may not be available, depending on the versions. Manitou reserves the right, at any time and without notice, to amend the specifications described and represented. The specifications provided do not bind the manufacturer. For more details, please contact your Manitou agent. This is not a contractually binding document. The presentation of the products is not contractually binding. List of specifications non-exhaustive. The logos as well as the visual identity of the company are owned by Manitou and cannot be used without authorisation. All rights reserved. The photos and diagrams contained in this brochure are only provided for consultation and information purposes.

MANITOU BF SA - Limited company with board of directors - Share capital: 39,668,399 euros - 857 802 508 RCS Nantes