Technical sheet :

MXT 1740 P

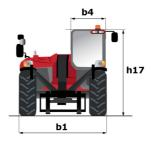


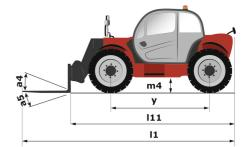


	мхт 1740 р Created on July 3, 2025 at 9:31	PM U
Capacities	Metric	
Max. capacity	4000 kg	
Max. lifting height	17.40 m	
Aaximum outreach	13.48 m	
Veight and dimensions		
Iverall length to carriage	l11 6.20 m	
verall width	b1 2.38 m	
verall height	h17 2.59 m	
lheelbase		
sound clearance		
)verall cab width	b4 0.78 m	
xternal turning radius (over tyres)	Wa1 4.05 m	
Inladen weight (with forks)	11235 kg	
)verall weight	11235 kg	
orks length / width / section	l / e / s 1200 mm x 125 mm x 50 mm	
Performances		
ifting	13.60 s	
owering	9.40 s	
xtension	25 s	
etraction	14.10 s	
rowd	4.10 s	
lump	3.20 s	
ingine		
ingine brand	Perkins	
ingine norm	Stage IIIA	
ingine model	1104D-44T EPA	
lumber of cylinders / Capacity of cylinders	4 - 4.40	
C. Engine power rating - Power	92 Hp / 70 kW	
fax. torque	392 Nm	
ransmission		
ransmission type	Torque converter with manual transmis	sion
lumber of gears (forward / reverse)	4/4	
Aax. travel speed	28 km/h	
Aax. travel speed (may vary according to applicable regulations)	28 km/h	
arking brake	Manual	
	Oil-immersed multi-discs braking on fror	nt & roar
Service brake	axles	it a leai
lydraulics		
łydraulic pump type	Gear pump	
lydraulic flow / Pressure	96.70 l/min-250 bar	
ank capacities		
lydraulic oil	125	
uel tank	801	
loise and vibration		
loise at driving position (LpA)	92 dB	
loise to environment (LWA)	92 db 110 dB	
/iscellaneous		
teering wheels (front / rear)	2/2	
Irive wheels (front / rear)	2/2	
Controls	Monolever	

MXT 1740 P - Dimensional drawing



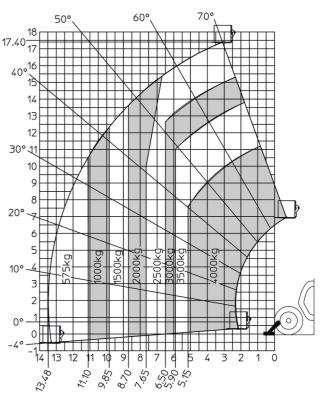




MXT 1740 P - Load chart

Machine on tires with forks Metric 60° 67 50° 13.70¹⁴ 13 200kg 40°12 11 10 9 309 2 7 6 20° 5 집 4000kg 20 10° 2 0° .9 6:20 of 8.00-00 0 9 4 2 1 7 Ρ| З - _کو.و 5.22-2 2 X 2 2 X X

Machine on lowered stabilisers with forks Metric





Head Office B.P. 249 - 430 rue de l'Aubinière 44150 Ancenis Cedex - France Tel: +33 (0)2 40 09 10 11 - Fax: +33 (0)2 40 09 10 97 www.manitou.com



This publication provides a description of the configuration versions and options for Manitou products, which may differ for equipment. The equipment presented in this brochure may be part of a series, as an option, or it may not be available, depending on the versions. Manitou reserves the right, at any time and without notice, to amend the specifications described and represented. The specifications provided do not bind the manufacturer. For more details, please contact your Manitou agent. This is not a contractually binding document. The presentation of the products is not contractually binding. List of specifications non-exhaustive. The logos as well as the visual identity of the company are owned by Manitou and cannot be used without authorisation. All rights reserved. The photos and diagrams contained in this brochure are only provided for consultation and information purposes.

MANITOU BF SA - Limited company with board of directors - Share capital: 39,668,399 euros - 857 802 508 RCS Nantes